AK femtoscopy in Pb-Pb collisions at $\sqrt{s_{NN}} = 2.76$ TeV

S. Acharya *et al.** (ALICE Collaboration)

(Received 5 June 2020; accepted 30 March 2021; published 5 May 2021)

The first measurements of the scattering parameters of ΛK pairs in all three charge combinations (ΛK^+ , ΛK^{-} , and ΛK_{S}^{0} are presented. The results are achieved through a femtoscopic analysis of ΛK correlations in Pb-Pb collisions at $\sqrt{s_{NN}} = 2.76$ TeV recorded by ALICE at the Large Hadron Collider. The femtoscopic correlations result from strong final-state interactions and are fit with a parametrization allowing for both the characterization of the pair emission source and the measurement of the scattering parameters for the particle pairs. Extensive studies with the THERMINATOR 2 event generator provide a good description of the nonfemtoscopic background, which results mainly from collective effects, with unprecedented precision. Furthermore, together with HIJING simulations, this model is used to account for contributions from residual correlations induced by feed-down from particle decays. The extracted scattering parameters indicate that the strong force is repulsive in the ΛK^+ interaction and attractive in the ΛK^- interaction. The data hint that the ΛK_s^0 interaction is attractive; however, the uncertainty of the result does not permit such a decisive conclusion. The results suggest an effect arising either from different quark-antiquark interactions between the pairs ($s\bar{s}$ in ΛK^+ and $u\bar{u}$ in ΛK^-) or from different net strangeness for each system (S = 0 for ΛK^+ , and S = -2 for ΛK^-). Finally, the ΛK systems exhibit source radii larger than expected from extrapolation from identical particle femtoscopic studies. This effect is interpreted as resulting from the separation in space-time of the single-particle Λ and K source distributions.

DOI: 10.1103/PhysRevC.103.055201

I. INTRODUCTION

Femtoscopy is an experimental method used to study the space-time characteristics of the particle emitting sources in relativistic particle collisions [1,2]. With this method, two-(or many-) particle relative-momentum correlation functions are used to connect the final-state momentum distributions to the space-time distributions of particle emission at freeze-out. The correlation functions are sensitive to quantum statistics, as well as strong and Coulomb final-state interactions (FSI). Current femtoscopic studies are able to extract the size, shape, and orientation of the pair emission regions, as well as offer estimates of the total time to reach kinetic decoupling and the duration of particle emission [1,3]. The momentum and species dependence of femtoscopic measurements affirms the collective nature of the hot and dense matter created in heavy-ion collisions [4–7]. Nonidentical particle analyses additionally allow for the measurement of the space-time separation of the single particle source regions [6,8,9].

In addition to characterizing the source region, femtoscopy allows one to extract nuclear scattering parameters, many of which are difficult or impossible to measure otherwise. The subjects of this analysis, ΛK pairs, interact only strongly; therefore, the studied femtoscopic signals are free from quantum statistical and Coulomb interaction effects. Calculations within quantum chromodynamics (QCD), the theory of the strong interaction, are notoriously difficult except in the regime of weak coupling, where perturbative methods may be applied. The ΛK analysis presented here offers the possibility to access QCD measurements, which fall into the nonperturbative regime of QCD. Furthermore, the ΛK scattering parameters were not previously known, and theoretical predictions are limited. The extracted scattering parameters are compared to predictions obtained in the framework of chiral perturbation theory [10,11]. Information about scattering parameters for similar systems are also very limited; past studies of kaon-proton scattering revealed the strong force is attractive in the K^-p interaction and repulsive in that of the K^+p [12–14]. Femtoscopy studies of K^-p and K^+p correlations carried out by ALICE allowed to constrain both interactions more precisely [15].

This paper presents the first measurements of the scattering parameters of ΛK pairs in all three charge combinations $(\Lambda K^+, \Lambda K^-, \text{ and } \Lambda K_S^0)$. The scattering parameters, along with pair emission source sizes, are extracted with a femtoscopic analysis of ΛK correlations in Pb-Pb collisions at $\sqrt{s_{NN}} = 2.76$ TeV measured by the ALICE experiment at the Large Hadron Collider (LHC). These correlations result from strong final-state interactions, and are fit with a parametrization by Lednický and Lyuboshitz [16]. Extensive studies with

^{*}Full author list given at the end of the article.

Published by the American Physical Society under the terms of the Creative Commons Attribution 4.0 International license. Further distribution of this work must maintain attribution to the author(s) and the published article's title, journal citation, and DOI.

the THERMINATOR 2 [17] event generator are performed to account for both nonfemtoscopic backgrounds as well as contributions from residual correlations induced by feed-down from particle decays.

The organization of this paper is as follows. In Sec. II the data selection methods are briefly discussed. In Sec. III the analysis techniques utilized in this study are presented. Here the two-particle correlation function is introduced, as well as the theoretical models with which the data are fit. This section also includes descriptions of the handling of residual correlations, corrections accounting for finite track momentum resolution, treatment of the nonfemtoscopic background, as well as a brief description of the systematic uncertainties estimation. The final results are presented in Sec. IV and concluding remarks are given in Sec. V. Appendix A demonstrates an alternate approach to forming correlation functions, whose purpose here is to help eliminate the nonfemtoscopic background. Appendix B discusses the procedure needed to generate fit functions when both the strong and Coulomb interactions are present. In Appendix C, the THERMINA-TOR 2 event generator is used to demonstrate the effect on a one-dimensional femtoscopic fit of a nonzero space-time separation between the single particle sources. Throughout the text, the pair name is used as shorthand for the pair-conjugate system, which are found to be consistent (e.g., ΛK^+ for $\Lambda K^+ \oplus \overline{\Lambda} K^-$, ΛK^- for $\Lambda K^- \oplus \overline{\Lambda} K^+$, and ΛK^0_S for $\Lambda K^0_S \oplus$ $\overline{\Lambda}K_{c}^{0}$), and ΛK is used to describe all ΛK combinations.

II. DATA ANALYSIS

This work reports on the analysis of Pb-Pb collisions at $\sqrt{s_{NN}} = 2.76$ TeV produced by the LHC and measured by the ALICE experiment [18] in 2011. Approximately 40 million events were analyzed, which were classified according to their centrality percentiles determined using the measured amplitudes in the V0 detectors [19]. In order for an event to be included in the analysis, the position of the reconstructed event vertex must be within 10 cm of the center of the ALICE detector along the beam axis.

Charged particle tracking was performed using the Time Projection Chamber (TPC) [20] and the Inner Tracking System (ITS) [21]. The ITS allows for high spatial resolution of the primary (collision) vertex. The momenta were determined by the tracking algorithm using tracks reconstructed with the TPC only and constrained to the primary vertex. Tracks were selected from the central pseudorapidity region, $|\eta| < 0.8$. A minimum requirement of 80 reconstructed TPC clusters was imposed, the purpose of which is to ensure both the quality of the track and good transverse momentum (p_T) resolution at large momenta, as well as to reject fake tracks.

Particle identification (PID) for reconstructed tracks was carried out using both the TPC and Time-of-Flight (TOF) detectors [22,23]. For TPC PID, a parametrized Bethe-Bloch formula was used to calculate the specific energy loss $\langle dE/dx \rangle$ in the detector expected for a particle with a given mass and momentum. For TOF PID, the particle mass was determined using the time of flight as a function of track length and momentum. For each PID method, a value (N_{σ}) was assigned to each track denoting the number of standard deviations between the measured track and the expected signal at a given momentum for a particular hypothesis particle species. This procedure was applied for each track assuming four different particle species hypotheses—electron, pion, kaon, and proton—and for each hypothesis a different N_{σ} value was obtained per detector. These N_{σ} values were used to identify primary K^{\pm} mesons, π and p daughters of Λ hyperons, and π daughters of K_S^0 mesons, as well as to reject misidentified particles within each aforementioned sample.

A. K^{\pm} selection

The single-particle selection criteria used to select charged kaon candidates are summarized in Table I. Track reconstruction for the charged kaons was performed using the TPC, and tracks within the range $0.14 < p_T < 1.5$ GeV/*c* were accepted for analysis. To reduce the number of secondary particles (e. g., charged particles produced in the detector material, particles from weak decays, etc.) in the sample, a selection criterion is established based on the maximum distance-of-closest-approach (DCA) of the track to the primary vertex. This is realized by imposing a restriction on the DCA in both the transverse and beam directions.

Particle identification was performed using both the TPC and TOF detectors via the N_{σ} method. The N_{σ} selection criteria become tighter with increasing momentum to reduce contamination within the samples, as the K^{\pm} signals begin to overlap more significantly with those from other particles, particularly e^{\pm} and π^{\pm} . Rejection procedures are included to reduce the contamination in the K^{\pm} samples from electrons and pions. The specifics for the K^{\pm} selection are contained in Table I. The purity of the K^{\pm} collections, $P_{K^{\pm}}$, was estimated to be approximately 97% from a Monte Carlo (MC) study based on HIJING [24] simulations using GEANT3 [25] to model particle transport through the ALICE detectors. For a more detailed estimate of the K^{\pm} purity from an analysis employing similar methods, see Ref. [26].

B. K_S^0 and Λ selection

Electrically neutral Λ ($\overline{\Lambda}$) and K_s^0 particles are reconstructed through their weak decays: $\Lambda \to p\pi^- (\overline{\Lambda} \to \pi^+ \overline{p})$ and $K_s^0 \rightarrow \pi^+\pi^-$, with branching ratios 63.9% and 69.2% [27], respectively. The obtained candidates are denominated as V^0 particles due to their decay topology. The selection criteria used are shown in Tables II and III. Aside from kinematic and PID selection methods (using TPC and TOF detectors), the tracks of the decay products (called daughters) must also meet a minimum requirement on their impact parameter with respect to the primary vertex. The decay vertex of the V^0 is calculated based on the positions in which the two daughter tracks were closest. To help in reducing combinatorial background, a maximum value is demanded on the distance of closest approach between the daughters (DCA V^0 daughters). The positive and negative daughter tracks are combined to form the V^0 candidate, the momentum of which is the sum of the momenta of the daughters calculated in the condition in which they were closest to one another.

	K^{\pm} selection		
Transverse momentum p_T	$0.14 < p_T < 1.5 \text{ GeV}/c$		
$ \eta $	< 0.8		
Transverse DCA to primary vertex	< 2.4 cm		
Longitudinal DCA to primary vertex	< 3.0 cm		
TPC and TOF N_{σ}			
p < 0.4 GeV/c	$N_{\sigma K, \text{TPC}} < 2$		
$0.4 \leqslant p < 0.45 \; { m GeV}/c$	$N_{\sigma K, \text{TPC}} < 1$		
$0.45 \leqslant p < 0.80 \mathrm{GeV}/c$	$N_{\sigma K, \text{TPC}} < 3$		
	$N_{\sigma K, \mathrm{TOF}} < 2$		
$0.80 \leq p < 1.0 \text{GeV}/c$	$N_{\sigma K, \text{TPC}} < 3$		
	$N_{\sigma K, \text{TOF}} < 1.5$		
$p \ge 1.0 \text{ GeV}/c$	$N_{\sigma K, \text{TPC}} < 3$		
	$N_{\sigma K, \mathrm{TOF}} < 1$		
Electron rejection: reject if all satisfied			
$N_{\sigma e, \mathrm{TPC}} < 3$			
$N_{\sigma e, \text{TPC}} < N_{\sigma K, \text{TPC}}$			
$N_{\sigma e, \mathrm{TOF}} < N_{\sigma K, \mathrm{TOF}}$			
Pion rejection: reject if:			
p < 0.65 GeV/c	TOF and TPC available		$N_{\sigma\pi,\mathrm{TPC}} < 3$
			$N_{\sigma\pi,\mathrm{TOF}} < 3$
	Only TPC available	p < 0.5 GeV/c	$N_{\sigma\pi,\mathrm{TPC}} < 3$
		$0.5 \leqslant p < 0.65 \; \mathrm{GeV}/c$	$N_{\sigma\pi,\mathrm{TPC}} < 2$
$0.65 \leqslant p < 1.5 \text{ GeV}/c$	$N_{\sigma\pi,\mathrm{TPC}} < 5$		
	$N_{\sigma\pi,\mathrm{TOF}} < 3$		
$p \ge 1.5 \text{ GeV}/c$	$N_{\sigma\pi,\mathrm{TPC}} < 5$		
	$N_{\sigma\pi,\mathrm{TOF}} < 2$		

TABLE I. Selection criteria for K^{\pm} mesons.

To select primary candidates, the impact parameter with respect to the primary vertex is used as a selection criterion for each V^0 . Furthermore, a restriction is imposed on the pointing angle, θ_{PA} , between the V^0 momentum and the vector pointing from the primary vertex to the secondary V^0 decay vertex, which is achieved by appointing a minimum value on $\cos(\theta_{PA})$ ("Cosine of pointing angle" in Tables II and III).

In order to remove the contamination to the Λ ($\overline{\Lambda}$) and K_{s}^{0} samples due to misidentification of the protons and pions for each V^0 , the mass assuming different identities $(\Lambda, \overline{\Lambda}, \text{ and }$ $K_{\rm s}^0$ hypotheses) is calculated and utilized in a misidentification procedure. The K_S^0 hypothesis $(m_{\text{inv, }K_S^0 \text{ hyp.}})$ is calculated assuming $\pi^+\pi^-$ daughters, the Λ hypothesis ($m_{\text{inv, }\Lambda \text{ hyp.}}$) assumes $p\pi^-$ daughters, and the $\overline{\Lambda}$ hypothesis $(m_{\text{inv}, \overline{\Lambda} \text{ hyp.}})$ assumes $\overline{p}\pi^+$ daughters. In the misidentification methods, the calculated masses are compared to the corresponding particle masses of the K_S^0 and Λ ($\overline{\Lambda}$), m_{PDG, K_S^0} and $m_{\text{PDG}, \Lambda(\overline{\Lambda})}$ respectively, as recorded by the Particle Data Group [27]. For Λ ($\overline{\Lambda}$) selection, a candidate is concluded to be misidentified and is rejected if all of the following criteria are satisfied:

- (1) $|m_{\text{inv, }K_s^0 \text{ hyp.}} m_{\text{PDG, }K_s^0}| < 9.0 \text{ MeV}/c^2$, (2) daughter particles pass daughter selection criteria intended for K_S^0 reconstruction,
- (3) $|m_{\text{inv}, K_{S}^{0} \text{ hyp.}} m_{\text{PDG}, K_{S}^{0}}| < |m_{\text{inv}, \Lambda(\overline{\Lambda}) \text{ hyp.}} m_{\text{PDG}, \Lambda(\overline{\Lambda})}|.$

Similarly, for K_S^0 selection, a candidate is rejected if all of the following criteria are satisfied for the Λ case, or for the $\overline{\Lambda}$ case:

- (1) $|m_{\text{inv},\Lambda(\overline{\Lambda})\text{ hyp.}} m_{\text{PDG},\Lambda(\overline{\Lambda})}| < 9.0 \text{ MeV}/c^2$,
- (2) daughter particles pass daughter selection criteria intended for Λ ($\overline{\Lambda}$) reconstruction,
- (3) $|m_{\text{inv},\Lambda(\overline{\Lambda})\text{hyp.}} m_{\text{PDG},\Lambda(\overline{\Lambda})}| < |m_{\text{inv},K_{S}^{0}\text{hyp.}} m_{\text{PDG},K_{S}^{0}}|.$

A final restriction on the invariant mass (m_{inv}) is applied to enhance the purity. These selection criteria are shown in Tables II and III. To avoid any autocorrelation effects, all V^0 candidates within each single-particle collection $(\Lambda, \overline{\Lambda},$ and K_s^0 separately) are ensured to have unique daughters. If a daughter is found to be shared among V^0 candidates in a given collection, then only that with the smallest DCA to the primary vertex is kept. This procedure ensures unique singleparticle collections before particle pairs are constructed; the elimination of shared daughters between the particles within each pair is described below in Sec. IIC. The resulting invariant mass distributions for Λ and K_S^0 collections in the 0-10% centrality interval are shown in Fig. 1. For the purity estimations, the background signal is extracted by fitting the $m_{\rm inv}$ distribution with a fourth-order polynomial outside of the mass peak and assuming the distribution to continue smoothly beneath the mass peak. The Λ and $\overline{\Lambda}$ purities are estimated to be $P_{\Lambda(\overline{\Lambda})} \approx 96\%$, and that of the K_S^0 is $P_{K_S^0} \approx 98\%$.

	Λ [$\overline{\Lambda}$] selection	
Transverse momentum p_T	> 0.4 GeV/ <i>c</i>	
$ \eta $	< 0.8	
Invariant mass	$ m_{p\pi} - m_{\rm PDG} < 3.8 \; {\rm MeV}/c^2$	
DCA to primary vertex	< 0.5 cm	
Cosine of pointing angle	> 0.9993	
Decay length	< 60 cm	
	π and p daughter criteria	
$ \eta $	< 0.8	
DCA πp daughters	< 0.4 cm	
	π specific	
рт	$> 0.16 { m GeV}/c$	
DCA to primary vertex	> 0.3 cm	
TPC and TOF N_{σ}		
p < 0.5 GeV/c	$N_{\sigma,\mathrm{TPC}} < 3$	
$p \ge 0.5 \text{ GeV}/c$	TOF and TPC available	$N_{\sigma,\mathrm{TPC}} < 3$
		$N_{\sigma,\mathrm{TOF}} < 3$
	Only TPC available	$N_{\sigma,\mathrm{TPC}} < 3$
	<i>p</i> specific	
p_T	$> 0.5(p) [0.3(\overline{p})] \text{ GeV}/c$	
DCA to primary vertex	> 0.1 cm	
TPC and TOF N_{σ}		
p < 0.8 GeV/c	$N_{\sigma,\mathrm{TPC}} < 3$	
$p \ge 0.8 \text{ GeV}/c$	TOF and TPC available	$N_{\sigma,\mathrm{TPC}} < 3$
		$N_{\sigma,\mathrm{TOF}} < 3$
	Only TPC available	$N_{\sigma,\mathrm{TPC}} < 3$

TABLE II.	Selection	criteria	for Λ	and $\overline{\Lambda}$	hyperons.
-----------	-----------	----------	---------------	--------------------------	-----------

C. Pair construction

In order to reduce the contamination to the two-particle correlations due to pairs sharing daughters, track splitting (two tracks reconstructed from one particle), and track merging (one track reconstructed from two particles), two main pair rejection procedures are applied: a shared daughter restriction, and an average separation constraint. The purpose of the shared daughter restriction is to ensure the first particle in the pair is unique from the second. For pairs formed of two V^0 s (i. e., ΛK_S^0), this is implemented by removing all pairs

TABLE III. Selection criteria for K_S^0 mesons.

	K_S^0 selection			
Transverse momentum p_T	> 0.2 GeV/ <i>c</i>			
$ \eta $	< 0.8			
Invariant mass	$0.480 < m_{\pi^+\pi^-} < 0.515 \text{GeV}/c^2$			
DCA to primary vertex	< 0.3 cm	< 0.3 cm		
Cosine of pointing angle	> 0.9993			
Decay length	< 30 cm			
	π^{\pm} daughter criteria			
p_T	> 0.15 GeV/c			
$ \eta $	< 0.8			
DCA $\pi^+\pi^-$ daughters	< 0.3 cm			
DCA to primary vertex	> 0.3 cm			
TPC and TOF N_{σ}				
p < 0.5 GeV/c	$N_{\sigma,\mathrm{TPC}} < 3$			
$p \ge 0.5 \text{ GeV}/c$	TOF and TPC available	$N_{\sigma,\mathrm{TPC}} < 3$		
		$N_{\sigma,\mathrm{TOF}} < 3$		
	Only TPC available	$N_{\sigma,\mathrm{TPC}} < 3$		

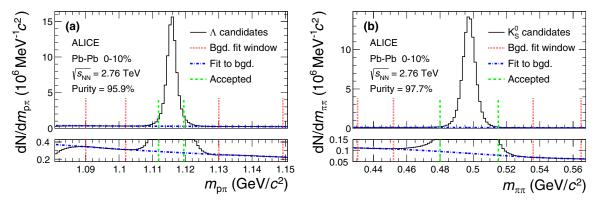


FIG. 1. Invariant mass distributions in the 0–10% centrality interval of (a) $p\pi^-$ pairs showing the Λ peak, and of (b) $\pi^+\pi^-$ pairs showing the K_S^0 peak, for V^0 candidates. The bottom panels are zoomed to show the background with fit. The vertical dashed (green) lines represent the selection restrictions used in the analyses, the vertical dotted (red) lines delineate the region over which the background was fit, and the dash-dotted (blue) line shows the background fit.

which share a daughter. For a pair formed of a single V^0 and a charged track (i.e., ΛK^{\pm}), the restriction removes all pairs in which the charged track is also claimed as a daughter of the V^0 .

The purpose of the average separation constraint is to remove splitting and merging effects, and it is employed in the following way. The average separation between two tracks is calculated using their spatial separation as determined at several points throughout the TPC (every 20 cm radially from 85 to 245 cm). For the ΛK_s^0 analysis, which involves two V^0 particles, a minimum average separation constraint of 6 cm between the like-charge daughters in the pairs is imposed (for example, between the p daughter of the Λ and the π^+ daughter of the K_S^0). For the ΛK^{\pm} analyses, a minimum average separation constraint of 8 cm is enforced between the K^{\pm} and the Λ daughter sharing the same charge (for example, in the ΛK^+ analysis, between the p daughter of the Λ and the K^+). Splitting and merging effects between oppositely charged tracks were found to be negligible, therefore no constraints on unlike-charge tracks are imposed.

III. ANALYSIS METHODS

A. Correlation function

The correlation function for particles *a* and *b*, $C_{ab}(\mathbf{p}_a, \mathbf{p}_b)$, is defined as the ratio of the probability of simultaneously measuring two particles with momenta \mathbf{p}_a and \mathbf{p}_b , to the product of the single-particle probabilities. These probabilities are directly related to the covariant two-particle spectrum, $E_a E_b \frac{d^6 N_{ab}}{d^3 p_a d^3 p_b}$, and the single-particle spectra, $E_{a(b)} \frac{d^3 N_{a(b)}}{d^3 p_{a(b)}}$, and the correlation function may be written

$$C_{ab}(\mathbf{p}_{a}, \mathbf{p}_{b}) = \frac{E_{a}E_{b}\frac{d^{6}N_{ab}}{d^{3}p_{a}d^{3}p_{b}}}{\left(E_{a}\frac{d^{3}N_{a}}{d^{3}p_{a}}\right)\left(E_{b}\frac{d^{3}N_{b}}{d^{3}p_{b}}\right)},$$
(1)

where N_{ab} is the yield of particle pairs, $E_{a(b)}$ is the energy, $p_{a(b)}$ is the three-momentum, and $N_{a(b)}$ is the yield of particles a(b). Theoretically, the correlation function may be expressed as in the Koonin-Pratt equation [28,29],

$$C(\mathbf{k}^*) = \int S_{\mathbf{P}}(\mathbf{r}^*) |\Psi_{\mathbf{k}^*}(\mathbf{r}^*)|^2 d^3 r^*, \qquad (2)$$

where \mathbf{k}^* is the relative momentum of the pair (defined as $\mathbf{k}^* = \frac{1}{2}|\mathbf{p}_a^* - \mathbf{p}_b^*|$, where \mathbf{p}_a^* and \mathbf{p}_b^* are the momenta of the two particles) in the pair rest frame (PRF, denoted with an asterisk *), \mathbf{r}^* is the relative separation, $S_{\mathbf{P}}(\mathbf{r}^*)$ is the pair source distribution, and $\Psi_{\mathbf{k}^*}(\mathbf{r}^*)$ is the two-particle wave function.

In practice, the correlation function is formed experimentally as

$$C(k^*) = \mathcal{N} \frac{A(k^*)}{B(k^*)},$$
 (3)

where $A(k^*)$ is the signal distribution, $B(k^*)$ is the reference distribution, and \mathcal{N} is a normalization parameter. The reference distribution is used to correct for the phase-space effects, leaving only the physical effects in the correlation function. The normalization parameter is chosen such that the mean value of the correlation function equals unity for $k^* \in$ [0.32, 0.4] GeV/c. The signal distribution is the same-event distribution of particle pairs. The reference distribution, $B(k^*)$, is obtained using mixed-event pairs [30], i. e., particles from a given event are paired with those from another event. For this analysis, each event is combined with five others for the reference distribution construction. To be included in the mixing pool, an event must contain at least one particle of each type from the pair of interest (e.g., for the ΛK_S^0 analysis, an accepted event must contain at least one Λ and at least one K_{s}^{0}). In order to mix similar events, only those of like centrality (within 5%) and of like primary vertex position (within 2 cm) are combined.

This analysis presents correlation functions for three centrality percentile ranges (0–10%, 10–30%, and 30–50%), and is integrated in pair transverse momentum ($k_T = \frac{1}{2} |\mathbf{p}_{T,1} + \mathbf{p}_{T,2}|$) due to limited data. The k_T dependencies of the three ΔK charge combinations should be comparable, so an integrated analysis is acceptable.

B. Modeling the correlation function

In the absence of the Coulomb interaction, the correlation function can be described analytically with a model derived by Lednický and Lyuboshitz [16]. Within the model, the (non-symmetrized) two-particle wave function is expressed as a superposition of a plane wave and diverging spherical wave, and the complex scattering amplitude, $f^{S}(k^*)$, is evaluated via the effective range approximation,

$$f^{S}(k^{*}) = \left(\frac{1}{f_{0}^{S}} + \frac{1}{2}d_{0}^{S}k^{*2} - ik^{*}\right)^{-1},$$
(4)

where f_0^S is the complex *s*-wave scattering length, d_0^S is the effective range of the interaction, and *S* denotes the total spin of the particular pair. The sign convention is such that a positive real component of the scattering length, Re f_0 , represents an attractive interaction, while a negative value represents a repulsion. A spherically symmetric Gaussian distribution with radius R_{inv} is assumed for the pair emission source in the PRF. With these assumptions, utilizing the Koonin-Pratt equation [Eq. (2)], the correlation function for nonidentical particle pairs is modeled by [16]

$$C(k^{*})_{\text{Lednick}\acute{y}} = 1 + \sum_{S} \rho_{S} \left[\frac{1}{2} \left| \frac{f^{S}(k^{*})}{R_{\text{inv}}} \right|^{2} \left(1 - \frac{d_{0}^{S}}{2\sqrt{\pi}R_{\text{inv}}} \right) + \frac{2\text{Re}f^{S}(k^{*})}{\sqrt{\pi}R_{\text{inv}}} F_{1}(2k^{*}R_{\text{inv}}) - \frac{\text{Im}f^{S}(k^{*})}{R_{\text{inv}}} F_{2}(2k^{*}R_{\text{inv}}) \right],$$
(5)

where $\operatorname{Re} f^{S}(k^{*})$ and $\operatorname{Im} f^{S}(k^{*})$ denote the real and imaginary parts of the complex scattering length, respectively, and F_{1} and F_{2} are analytic functions [16]. The weight factor, ρ_{S} , is the normalized emission probability for a state of total spin S; in the assumed case of unpolarized emission, $\rho_{S} = (2S + 1)/[(2j_{1} + 1)(2j_{2} + 1)]$, where $j_{1,2}$ are the spins of the particles in the pair. The Λ hyperon is spin-1/2 and K mesons are spin-0, so the ΛK system only has one possible total spin state S, and therefore $C(k^{*})$ in Eq. (5) has only a single term. In the following, the S superscript is dropped from all scattering parameters.

C. Residual correlations

The purpose of this analysis is to study the interaction and scale of the emitting source of the primary ΛK pairs. However, in practice some of the selected particles originate as products from other decaying particles after kinetic freeze-out (secondary particles), and some of the final pairs contain a misidentified member. In both cases, these contribute to the observed correlation function, and obscure its relation to the primary ΛK system. The net contribution from fake pairs, which contain at least one misidentified member, is taken to average to unity, in which case they simply attenuate the femtoscopic signal. Pairs in which at least one member originates from a particle decay (e.g., ΛK^+ from $\Sigma^0 K^+$) carry information about the parent system. In effect, the correlation between the parents will be visible, although smeared out, in the daughters' signal. This is termed a residual correlation resulting from feed-down. As described in the following, the main sources of residual correlations in the ΛK systems result from Λ hyperons which have been produced from Σ^0 , Ξ^0 , and Ξ^- decays.

The measured correlation function is a combination of the genuine ΛK correlation with contributions from particle decays and impurities [31],

$$C_{\text{measured}}(k_{\Lambda K}^{*}) = 1 + \sum_{ij} \lambda_{ij}' [C_{ij}(k_{\Lambda K}^{*}) - 1],$$
 (6)

with

$$\lambda'_{ij} = \lambda_{\text{Fit}} \lambda_{ij},$$
$$\sum_{ij} \lambda'_{ij} = \lambda_{\text{Fit}} \sum_{ij} \lambda_{ij} = \lambda_{\text{Fit}},$$
(7)

where the *ij* terms include the primary ΛK contribution together with the contributions from residual feed-down and impurities. More specifically, $C_{ij}(k_{\Lambda K}^*)$ is the correlation function of the parent system expressed in terms of the relative momentum of the daughter ΛK pair. The λ_{ij} parameters serve as weights dictating the relative strength of each component's contribution to the observed signal, and are normalized to unity (i.e., $\sum_{ij} \lambda_{ij} = 1$, where *ij* includes also the primary ΛK component) [31,32]. When the experimental correlation functions are fit, the individual λ_{ij} are fixed (and whose values can be found in Table IV), but the parameter λ_{Fit} in Eq. (7) is left free.

To model the parent correlation function expressed in the relative momentum of the daughter pair, a transform matrix is utilized,

$$C_{ij}(k_{\Lambda K}^{*}) \equiv \frac{\sum_{k_{ij}^{*}} C_{ij}(k_{ij}^{*}) T(k_{ij}^{*}, k_{\Lambda K}^{*})}{\sum_{k_{ii}^{*}} T(k_{ij}^{*}, k_{\Lambda K}^{*})},$$
(8)

where $T(k_{ij}^*, k_{\Lambda K}^*)$ is the transform matrix, which is generated with the THERMINATOR 2 [17] simulation. The transform matrix describes the decay kinematics of the parent system into the daughter system and is essentially an unnormalized probability distribution mapping the k^* of the parent pair to that of the daughter pair when one or both parents decay (see Ref. [31] for more details).

The contribution of a parent system (e.g., $\Sigma^0 K^+$) to the daughter correlation function (e.g., ΛK^+) in the fit procedure is determined by modeling the parent system's correlation function and running it through the appropriate transform matrix. Since the interactions between these particles are not known, some assumptions must be made. When modeling the parent systems, the source radii are assumed to be equal to those of the daughter ΛK systems. Furthermore, Coulombneutral parent pairs are assumed to share the same scattering parameters as the ΛK daughter pair, and the parent correlation function is modeled using Eq. (5). During the fit process, these source radii and scattering parameters are left free, as described in Sec. III F. For the $\Xi^- K^{\pm}$ parent system, where the constituents interact via both the strong and Coulomb interactions, no analytical expression exists to model the correlation

ΛI	K^+	$\overline{\Lambda}I$	K^{-}	ΛI	K^{-}	$\overline{\Lambda}I$	K^+
Source	λ value	Source	λ value	Source	λ value	Source	λ value
Primary	0.509	Primary	0.509	Primary	0.509	Primary	0.510
$\Sigma^0 K^+$	0.108	$\overline{\Sigma}^0 K^-$	0.107	$\Sigma^0 K^-$	0.107	$\overline{\Sigma}^0 K^+$	0.108
$\Xi^0 K^+$	0.037	$\overline{\Xi}^{0}K^{-}$	0.034	$\Xi^0 K^-$	0.037	$\overline{\Xi}^0 K^+$	0.035
$\Xi^- K^+$	0.048	$\overline{\Xi}^+ K^-$	0.044	$\Xi^- K^-$	0.048	$\overline{\Xi}^+ K^+$	0.045
Other	0.218	Other	0.228	Other	0.221	Other	0.225
Fakes	0.079	Fakes	0.079	Fakes	0.079	Fakes	0.079
		ΛK_S^0		$\overline{\Lambda} K^0_S$			
		Source	λ value	Source	λ value		
		Primary	0.531	Primary	0.532		
		$\Sigma^0 K_S^0$	0.118	$\overline{\Sigma}^0 K_S^0$	0.118		
		$\Xi^0 K_{\rm S}^0$	0.041	$\overline{\Xi}^0 K_S^0$	0.038		
		$\Xi^- K_S^0$	0.053	$\overline{\Xi}^+ K_{S}^0$	0.049		
		Other	0.189	Other	0.195		
		Fakes	0.069	Fakes	0.069		

TABLE IV. Weight parameters (λ_{ij}) for the individual components of the ΛK correlation functions.

function (see Appendix B), and the experimental $\Xi^- K^{\pm}$ data are used. However, the $\Xi^- K^{\pm}$ correlation function is dominated by the contribution from the Coulomb interaction, and may be sufficiently modeled with a Coulomb-only scenario (in which the strong interaction is assumed to be negligible) for this analysis, to yield consistent results.

The λ_{ii} parameters dictate the relative strength of each contribution to the correlation function, and can be estimated using the THERMINATOR 2 and HIJING simulations. More specifically, a λ_{ii} parameter is estimated as the total number of ΛK pairs in the sample originating from source ij (N_{ii}) divided by the total number of ΛK pairs. For a given ΛK source, the number of detected pairs depends on both the raw yield and the reconstruction efficiency. The relevant reconstruction efficiencies are those of the daughters under study, not of the parent particles; e.g., when determining the contribution of the $\Xi^- K^+$ system to the ΛK^+ correlation function, the reconstruction efficiency of the Ξ^- is not relevant, but that of the secondary Λ originating from a Ξ^{-} decay is. The reconstruction efficiencies (RE_{ii}) are estimated with HIJING simulations using GEANT3 to model particle transport through the detector. HIJING events are generated from a superposition of PYTHIA pp collisions, and lack the strangeness saturation of a fully thermalized medium. As a result, HIJING is unreliable in providing the yields needed for this analysis, and, instead, the yields are estimated with the THERMINATOR 2 simulation (N_{ii}^{THERM}) . The number of ΛK pairs from source ij is then estimated as the product of the yield with the associated reconstruction efficiency, $N_{ij} = N_{ij}^{\text{THERM}} RE_{ij}^{\text{HUING}}$. Finally, the λ_{ij} are estimated as

$$\lambda_{ij} = \frac{N_{ij}}{N_{\text{Total}}} = \frac{N_{ij}^{\text{THERM}} R E_{ij}^{\text{HUING}}}{\sum_{ij} N_{ij}^{\text{THERM}} R E_{ij}^{\text{HUING}}}.$$
(9)

Femtoscopic analyses are sensitive to the pair emission structure at kinetic freeze-out. Therefore, within femtoscopy,

any particle which originates from a particle decay before last rescattering is considered primary. The THERMINATOR 2 simulation shows that the Λ hyperons and K mesons decay from a large number of particle species (~ 50 A parent species, and ~ 70 K parent species), and the most significant contributing pair systems are $\Sigma^0 K$, $\Xi^- K$, $\Xi^0 K$, $\Sigma^{*+} K$, $\Sigma^{*-}K$, $\Sigma^{*0}K$, ΛK^{*} , $\Sigma^{0}K^{*}$, $\Xi^{-}K^{*}$, and $\Xi^{0}K^{*}$. However, the simulation does not include a hadronic rescattering phase, and not all of the aforementioned pair systems will survive until kinetic freeze-out. The systems resulting from electromagnetic or weak decays $(\Sigma^0, \Xi^-, \text{ and } \Xi^0)$ will survive long after kinetic freeze-out, and will contribute residual signals to the ΛK correlation functions. The majority of the remaining contributors decay via the strong interaction with mean proper lifetimes less than a few fm/c, and their daughters should always be considered primary. The mean proper lifetime of the parent is used to judge whether or not the daughter is treated as primary. A decay product is considered primary if its parent has a mean proper lifetime τ satisfying $\tau < \tau_{max}$, where $c\tau_{\text{max}} = 10$ fm for this analysis. Changing τ_{max} only moderately affects the λ_{ij} parameters, and the effect is included in the estimation of the systematic uncertainties. In order for a pair to be considered primary, both particles in the pair must be considered primary. If either parent has $\tau > \tau_{max}$, the daughter pair contributes to the "Other" category when calculating λ_{ii} parameters. For this mixture of pair systems, all with different two-particle interactions and single-particle source distributions, the net correlation effect is taken to average to unity.

Residual contributions from Σ^0 , Ξ^0 , Ξ^- are accounted for in the fit. The λ_{ij} values used can be found in Table IV, which also includes values for "Other" and "Fakes." The "Other" category contains pairs which are not considered primary, and which do not originate from the residual contributors accounted for in the fit. The "Fakes" category represents pairs that are mistakenly identified as ΛK . The corresponding λ_{Fakes}

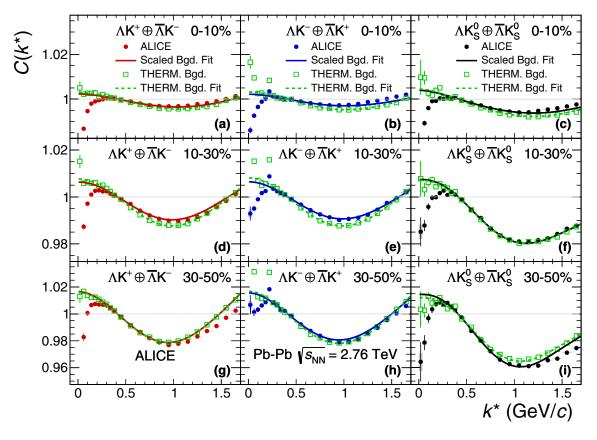


FIG. 2. THERMINATOR 2 simulation (open squares) together with experimental data (closed circles). Statistical (lines) and systematic (boxes) uncertainties are shown for the experimental data. Results are shown for ΛK^+ (left), ΛK^- (middle), and ΛK_s^0 (right). Rows differentiate the different centrality intervals (0–10% in the top, 10–30% in the middle, and 30–50% in the bottom). A sixth-order polynomial fit to the simulation is shown as a dashed curve.

is calculated as $\lambda_{\text{Fakes}} = 1 - PP_{\Lambda K}$, where $PP_{\Lambda K}$ is the ΛK pair purity, estimated as the product of the two single-particle purities ($PP_{\Lambda K} = P_{\Lambda}P_{K}$). The correlations in both of these categories ("Other" and "Fakes") are assumed to average to unity, and pairs in these categories therefore only contribute by attenuating the signal.

D. Momentum resolution corrections

Finite track momentum resolution causes the reconstructed relative momentum (k_{Rec}^*) of a pair to differ from the true value (k_{True}^*) . This is accounted for through the use of a response matrix generated with HIJING simulations. With this approach, the resolution correction is applied on-the-fly during the fitting process by propagating the theoretical (fit) correlation function through the response matrix, according to

$$C(k_{\text{Rec}}^{*}) = \frac{\sum_{k_{\text{True}}^{*}} M_{k_{\text{Rec}}^{*}, k_{\text{True}}^{*}} C(k_{\text{True}}^{*})}{\sum_{k_{\text{True}}^{*}} M_{k_{\text{Rec}}^{*}, k_{\text{True}}^{*}}},$$
(10)

where $M_{k_{\text{Rec}}^*,k_{\text{True}}^*}$ is the response matrix, $C(k_{\text{True}}^*)$ is the correlation as a function of k_{True}^* , and the denominator normalizes the result.

E. Nonfemtoscopic background

A significant nonfemtoscopic background is observed in all of the studied ΛK correlations, which increases with de-

creasing centrality, is the same among all ΛK^{\pm} pairs, and is more pronounced in the ΛK_S^0 system (the difference in ΛK^{\pm} and ΛK_S^0 backgrounds is due mainly to a difference in kinematic selection criteria). The background is primarily due to particle collimation associated with elliptic flow, and results from mixing events with unlike event planes [33]. The effect produces the observed suppression at intermediate k^* , and should also lead to an enhancement at low k^* . To best describe the experimental data, an understanding of the nonfemtoscopic background is needed in the low k^* femtoscopic signal region, but an isolated view of it is only possible outside of such a region.

The THERMINATOR 2 simulation has been shown to reproduce the background features in a πK analysis [33]. Figure 2 shows the THERMINATOR 2 simulation together with experimental data. The figure also shows a sixth-order polynomial fit to the simulation, as well as the fit polynomial scaled to match the data. Clearly, the THERMINATOR 2 simulation provides a good description of the nonfemtoscopic backgrounds in the ΛK systems, and can be used in a quantitative fashion to help fit the data. More specifically, the nonfemtoscopic backgrounds are modeled by sixth-order polynomial fits to THERMINATOR 2 simulation,

$$F_{\text{THERM Bgd}}(k^*) = ak^{*6} + bk^{*5} + ck^{*4} + dk^{*3} + ek^{*2} + fk^* + g, \qquad (11)$$

where the linear term coefficient is fixed to zero (f = 0), and one polynomial is fit for each centrality class and ΛK charge combination.

Before fitting the signal region of the experimental data, the coefficients of each polynomial are fixed by fits to the THER-MINATOR 2 background, shown in Fig. 2. The extracted polynomial is adjusted to best describe the experimental data by introducing a scale factor and a vertical shift,

$$F_{\text{Bgd}}(k^*) = \alpha \times F_{\text{THERM Bgd}}(k^*) + \beta, \qquad (12)$$

where α and β are determined by fitting to the data in the region 0.32 < k^* < 0.80 GeV/*c*; all of the background parameters in Eqs. (11) and (12) are fixed before fitting the low- k^* signal region of the experimental correlation functions. In all cases, the nonfemtoscopic background correction was applied as a multiplicative factor to the correlation function during the fitting process.

An alternative approach for treating the nonfemtoscopic background is to instead attempt to eliminate it. The background can be effectively reduced by forming the reference distribution ($B(k^*)$) with the "Stavinskiy method" [34,35] (see Appendix A for details). With this method, mixed-event pairs are not used for the reference distribution; instead, same-event pseudopairs, formed by rotating one particle in a real pair by 180° in the transverse plane, are used. This rotation rids the pairs of any femtoscopic correlation, while maintaining correlations due to elliptic flow (and other suitably symmetric contributors). The flattening effect of the method on the ΛK^+ correlation functions can be seen in the Appendix A.

F. Summarized correlation function construction

The parameters included in the generation of a model correlation function are as follows: λ_{Fit} , R, f_0 (Re f_0 and Im f_0 separately), d_0 , and normalization \mathcal{N} . For the fit, a given pair and its conjugate (e.g., ΛK^+ and $\overline{\Lambda} K^-$) share scattering parameters (Re f_0 , Im f_0 , d_0), and the three distinct analyses (ΛK^+ , ΛK^- , and ΛK_S^0) are assumed to have unique scattering parameters which are allowed to differ from each other. The pair emission source for a given centrality class is assumed similar among all analyses; therefore, for each centrality, all ΛK analyses share a common radius parameter, R. Furthermore, for each centrality class, a single λ_{Fit} parameter [see Eq. (7)] is shared among all. Each fit correlation function has a unique normalization parameter, \mathcal{N} .

The experimental correlation functions were constructed separately for the two different field polarities applied by the ALICE L3 solenoid magnet during the data acquisition. These are kept separate during the fitting process, and are combined using a weighted average when plotting, where the weight is the number of numerator pairs in the normalization range. All experimental correlation functions are normalized in the range $0.32 < k^* < 0.40 \text{ GeV}/c$, and fit in the range $0.0 < k^* < 0.30 \text{ GeV}/c$. For the ΛK^- analysis, the region $0.19 < k^* < 0.23 \text{ GeV}/c$ was excluded from the fit to exclude the bump caused by the Ω^- decay. A log-likelihood fit function is used as the statistic quantifying the quality of the fit to the experimental data [1].

The complete fit function is constructed as follows. The uncorrected, primary, fit correlation function, $C_{\Lambda K}(k_{\Lambda K, \text{True}}^*)$, is constructed using Eq. (5). Contributions from three parent systems which contribute via residual correlations are accounted for, as discussed in Sec. III C. The model correlation functions describing these parent systems, $C_{ij}(k_{ij}^*, \text{True})$, are obtained using Eq. (5) for Coulomb-neutral pairs or experimental data for $\Xi^- K^{\pm}$ contributions. The residual contributions are then found by running each parent correlation function through the appropriate transform matrix, via Eq. (8). The model primary and residual contributions are combined, via Eq. (6) with the λ_{ij} values listed in Table IV, to form $C'_{\text{Fit}}(k_{\text{True}}^*)$. Corrections are applied to account for finite track momentum resolution effects using Eq. (10), to obtain $C'_{\text{Fit}}(k_{\text{Rec}}^*)$. Finally, the nonfemtoscopic background correc-

$$C_{\rm Fit}(k_{\rm Rec}^*) = \mathcal{N} \times F_{\rm Bgd}(k_{\rm Rec}^*) \times C_{\rm Fit}'(k_{\rm Rec}^*), \qquad (13)$$

where \mathcal{N} is a normalization parameter. This model correlation function is then fit to the experimental correlation function.

tion, $F_{\text{Bgd}}(k_{\text{Rec}}^*)$, is applied as described in Sec. III E, and the

final fit function is obtained,

G. Systematic uncertainties

To estimate the systematic uncertainties in the analysis, the selection criteria were varied, and experimental correlation functions and fit results were obtained for each variation. To quantify the systematic uncertainties on the data points, the experimental correlation functions from each variation of the selection criteria were combined, giving a distribution of values for each k^* . From these distributions, the standard deviations were calculated and assigned as the systematic uncertainties of the corresponding data points.

A similar process was followed for estimating the systematic uncertainties of the extracted fit parameters. Namely, the extracted fit parameters from each variation were averaged, and the resulting standard deviations taken as the systematic uncertainties. Additionally, a systematic analysis was done on the fit method through varying the k^* fit range, varying the modeling of the nonfemtoscopic background, as well as varying τ_{max} in the treatment of residual correlations. The choice of k^* fit range was varied by $\pm 25\%$. In addition to modeling with a polynomial fit to the THERMINATOR 2 simulation, the backgrounds of all of the systems were modeled by fitting to the data with a linear, quadratic, and Gaussian form. Finally, τ_{max} was varied from the default value of $\tau_{\text{max}} = 10 \text{ fm}/c$ down to $\tau_{\text{max}} = 6 \text{ fm}/c$ and up to $\tau_{\rm max} = 15 \text{ fm}/c$. The resulting uncertainties in the extracted parameter sets were combined with the uncertainties arising from the variations of the selection criteria. The systematic uncertainties of the extracted parameters sets are due primarily to the fit method variations, i. e., the selection criteria do not contribute significantly.

IV. RESULTS

Figure 3 shows the ΛK data with fits for all studied centrality percentile intervals (0–10%, 10–30%, and 30–50%). All six ΛK systems (ΛK^+ , $\overline{\Lambda} K^-$, ΛK^- , $\overline{\Lambda} K^+$, ΛK^0_S , $\overline{\Lambda} K^0_S$) are

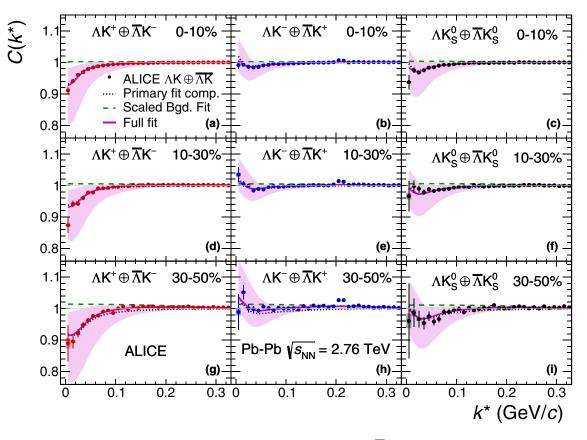


FIG. 3. Fit results for the ΛK data, with pair and conjugate combined. The $\Lambda K^+ \oplus \overline{\Lambda} K^-$ data are shown in the left column, the $\Lambda K^- \oplus \overline{\Lambda} K^+$ in the middle, and the $\Lambda K^0_S \oplus \overline{\Lambda} K^0_S$ in the right. Rows differentiate the different centrality intervals (0–10% in the top, 10–30% in the middle, and 30–50% in the bottom). Lines represent statistical uncertainties, while boxes represent systematic uncertainties. The dotted curve shows the primary (ΛK) contribution to the fit, the dashed curve shows the fit to the nonfemtoscopic background, and the solid curve shows the final fit. The shaded region represents the (combined statistical and systematic) uncertainty of the final fit.

fit simultaneously across all centralities, with a single radius and normalization λ_{Fit} parameter for each centrality interval. The figure shows the primary (ΛK) contribution to the fit [i.e., $1 + \lambda'_{\Lambda K} C_{\Lambda K}(k^*_{\Lambda K})$ in Eq. (6)], the fit to the nonfemtoscopic background, and the final fit, with all residual contributions included and after all corrections have been applied. The extraction of the primary ΛK component is the purpose of this study. The figure demonstrates that the final fit function is similar to the primary ΛK component, with the largest differences between the two observed in the 30–50% centrality interval due mainly to the large contribution of the nonfemtoscopic background.

Figure 4 (left) summarizes the extracted ΛK scattering parameters, and includes theoretical predictions made using chiral perturbation theory [10,11]. For all ΛK systems, positive imaginary parts of the scattering lengths, $\text{Im}(f_0)$, are extracted from the experimental data. This is expected, as $\text{Im}(f_0)$ describes the inelastic scattering channels. More interestingly, the results show that the ΛK^+ and ΛK^- systems differ in the sign of the real part, $\text{Re}(f_0)$, of their scattering lengths, with a negative value for ΛK^+ and positive value for ΛK^- . The $\text{Re}f_0$ extracted for the ΛK_S^0 system is positive, and within uncertainties of that of ΛK^- . The real part of the scattering length describes the effect of the strong interaction: A positive $\operatorname{Re}(f_0)$ signifies that the interaction is attractive, while a negative $\operatorname{Re}(f_0)$ signifies a repulsive interaction, as is the usual convention in femtoscopy. Therefore, the femtoscopic signals from this analysis demonstrate that the strong interaction acts repulsively in the ΛK^+ system and attractively in the ΛK^- system. The analysis suggests that the ΛK_S^0 interaction is attractive, however the uncertainty of the result does not permit a definite conclusion. Finally, the results indicate that the effective range of the interaction, d_0 , is positive in the ΛK^+ system and negative in the ΛK^- and ΛK_S^0 systems.

In Fig. 4 (left), the predictions of Ref. [10] do not distinguish the $K\Lambda$ and $K\overline{\Lambda}$ interactions and results are shown for two different parameter sets, whereas [11] offers unique $K\Lambda$ and $\overline{K}\Lambda$ scattering parameters for a single parameter set. Past studies of kaon-proton scattering found the K^-p interaction to be attractive, and that of the K^+p to be repulsive [12–15]. With respect to the kaons, this is similar to the current finding of an attractive ΛK^- interaction and a repulsive ΛK^+ interaction. This difference could arise from different quark-antiquark interactions between the pairs ($s\overline{s}$ in ΛK^+ , $u\overline{u}$ in ΛK^-). A related explanation could be that the effect is due to the different net strangeness for each system. The quark content of the Λ ($\overline{\Lambda}$) is uds (\overline{uds}), that of the K^+ (K^-) is $u\overline{s}$ (\overline{us}), and

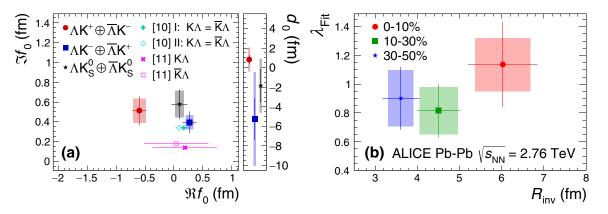


FIG. 4. Extracted fit parameters for all of the ΛK systems. In the figures, lines represent statistical uncertainties, while boxes represent systematic uncertainties. Left: The scattering parameters, Im f_0 and Re f_0 , together with d_0 to the right, for the ΛK^+ (circles), ΛK^- (squares) and ΛK_S^0 (stars) systems. Right: The λ_{Fit} and radius parameters for the 0–10% (circles), 10–30% (squares), and 30–50% (stars) centrality intervals. In the fit, all ΛK systems share common radii. The cross [10] and X [11] points show theoretical predictions made using chiral perturbation theory.

the K_S^0 is a mixture of the neutral K^0 and $\overline{K^0}$ states with quark content $\frac{1}{\sqrt{2}}[d\overline{s} + \overline{ds}]$. It is interesting to note the presence of a $s\overline{s}$ pair in the ΛK^+ system contrasted with a $u\overline{u}$ pair in the ΛK^- system. Additionally, although the K_S^0 is an average of K^+ and K^- in some respects (e.g., electrically), it contains (anti)down quarks, whereas the K^{\pm} contain (anti)up quarks.

Figure 4 (right) presents the λ_{Fit} and radius parameters for all three studied centrality percentile ranges. The λ_{Fit} parameters are expected to be close to unity. A comparison of the extracted radii from this study to those of other systems measured by ALICE [36] is shown in Fig. 5. The figure shows R_{inv} as a function of m_T for several centrality ranges and for several different pair systems. The m_T value used for the present ΛK results was taken as the average of the three systems. For nonidentical particle pairs, to be more directly analogous to the single particle m_T , the definition of the pair

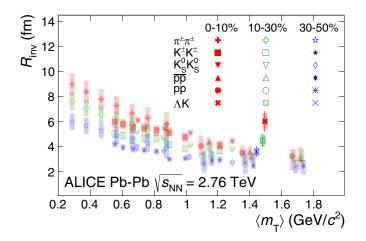


FIG. 5. Extracted fit R_{inv} parameters as a function of pair transverse mass (m_T) for several centralities. Results from the ΛK analysis are presented together with ALICE published data [36] for various other pair systems. Statistical (lines) and systematic (boxes) uncertainties are shown.

transverse mass used in this study is

$$m_{T,\text{pair}}^2 = \left(\frac{m_{\text{inv}}}{2}\right)^2 + \left(\frac{1}{2}|p_{T,1} + p_{T,2}|\right)^2$$
$$= (K^0)^2 - (K^3)^2,$$
where $K^{\mu} \equiv \frac{1}{2}(p_1^{\mu} + p_2^{\mu}).$ (14)

The radii are observed to increase for more central events, as expected from a simple geometric picture of the collisions. Femtoscopy probes the distribution of relative positions of outgoing particles whose velocities have a specific magnitude and direction [1], referred to as "regions of homogeneity" [5]. Consequently, for each pair system, the radii decrease with increasing m_T , as expected in the presence of collective radial flow [5]. It was found that [37], even in the presence of global m_T scaling for the three-dimensional radii in the longitudinally comoving system (LCMS), a particle species dependence will exist for the R_{inv} measured in the PRF, due to trivial kinematic reasons. These kinematic effects, resulting from the transformation from LCMS to PRF, cause smaller masses to exhibit larger R_{inv} [36] (explaining, for instance, why the pion radii are systematically higher than kaon radii at the same approximate m_T).

It is clear from the results in Fig. 5 that the ΛK systems do not conform to the approximate m_T scaling of the identical particle pair source sizes. There are two important consequences of the hydrodynamic nature of the system to consider when interpreting nonidentical femtoscopic results. First, the hydrodynamic response of the medium produces the approximate m_T scaling with respect to the single-particle sources. Second, this response confines higher- m_T particles to smaller homogeneity regions and pushes their average emission points further in the "out" direction [6] in a coordinate system chosen according to the out-side-long prescription (where the "long" axis is parallel to the beam, "out" is parallel to the total transverse momentum of the pair, and "side" is orthogonal to both). For identical particle studies, in which the pair source is comprised of two identical single parti-

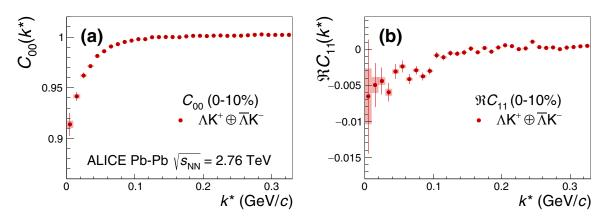


FIG. 6. Spherical harmonics components C_{00} (left) and Re C_{11} (right) of the ΛK^+ correlation function for the 0–10% centrality interval. Statistical (lines) and systematic (boxes) uncertainties are shown. The C_{00} component is similar to the one-dimensional correlation functions typically studied, and probes the overall size of the source. The Re C_{11} component probes the asymmetry in the system; a nonzero value reveals the asymmetry.

cle sources commonly affected by the space-time shift, the femtoscopic radii naturally follow the m_T -scaling trend. However, for the case of nonidentical particles, the pair emission source is a superposition of two unique single-particle sources, which are affected differently by the hydrodynamic response of the system. Therefore, the Λ and K sources differ both in size and space-time location, leading to an "emission asymmetry," with the Λ source both smaller in size and further out in the fireball than that of the kaons.

A separation of the single-particle sources in the "out" direction is expected for ΛK pairs at midrapidity in Pb-Pb collisions, as described above, and the experimental data support such an emission asymmetry. In addition to the "size" of the emitting region (more precisely, the second moments of the emission functions) accessible with identical particle studies, nonidentical particle correlations are sensitive to the relative emission shifts, i. e., the first moments of the emission function [7]. The spherical harmonic decomposition of the correlation function offers an elegant method for extracting information about the emission asymmetries [38-40]. With this method, one can draw a wealth of information from just a few components of the decomposition. Particularly, the l = 0, m = 0 component, C_{00} , quantifies the angle-integrated strength of the correlation function, and probes the overall size of the source. Of interest here, the real part of the l = 1, m = 1 component, ReC₁₁, probes the asymmetry of the system in the "out" direction; a nonzero value reveals the asymmetry. Figure 6 shows the C_{00} and $\text{Re}C_{11}$ components from the spherical decomposition of the ΛK^+ data in the 0-10% centrality interval. The ReC₁₁ component shows a clear deviation from zero, and the negative value signifies that the Λ particles are, on average, emitted further out and/or earlier than the K mesons. This conclusion is supported by the results obtained from the THERMINATOR 2 model (see Appendix C). Furthermore, this emission asymmetry effect can inflate the radii extracted with the one-dimensional Lednický model, which assumes a spherically symmetric source with no offsets (i.e., $R_{\text{out}} = R_{\text{side}} = R_{\text{long}}$ and $\mu_{\text{out}} = \mu_{\text{side}} = \mu_{\text{long}} = 0$). This effect is demonstrated in Appendix C using the THERMINATOR 2 simulation. In Fig. 5, the largest violation of the m_T scaling for the ΛK system is observed for the 0-10% centrality interval, in which one expects the largest emission asymmetry.

V. SUMMARY

Results from a femtoscopic analysis of ΛK correlations in Pb-Pb collisions at $\sqrt{s_{NN}} = 2.76$ TeV measured by the ALICE experiment at the LHC have been presented, and

TABLE V. Extracted fit parameters. The uncertainties marked as "stat." are those returned by MINUIT [41], and those marked as "syst." result from the systematic analysis.

Centrality	λ_{Fit}	$R_{ m inv}$	
0–10%	$1.14 \pm 0.29 \text{ (stat.)} \pm 0.18 \text{ (syst.)}$	$6.02 \pm 0.82 \text{ (stat.)} \pm 0.65 \text{ (syst.)}$	
10–30%	$0.82 \pm 0.18 \text{ (stat.)} \pm 0.16 \text{ (syst.)}$	$4.50 \pm 0.51 \text{ (stat.)} \pm 0.45 \text{ (syst.)}$	
30–50%	$0.90 \pm 0.22 \text{ (stat.)} \pm 0.19 \text{ (syst.)}$	$3.61 \pm 0.44 \text{ (stat.)} \pm 0.30 \text{ (syst.)}$	d_0
System	$\mathrm{Re}f_0$	$\mathrm{Im} f_0$	
	$\begin{array}{c} 0.60 \pm 0.12 \; (\text{stat.}) \pm 0.11 \; (\text{syst.}) \\ 0.27 \pm 0.12 \; (\text{stat.}) \pm 0.07 \; (\text{syst.}) \\ 0.10 \pm 0.13 \; (\text{stat.}) \pm 0.07 \; (\text{syst.}) \end{array}$	$\begin{array}{l} 0.51 \pm 0.15 \; (\text{stat.}) \pm 0.12 \; (\text{syst.}) \\ 0.40 \pm 0.11 \; (\text{stat.}) \pm 0.07 \; (\text{syst.}) \\ 0.58 \pm 0.15 \; (\text{stat.}) \pm 0.13 \; (\text{syst.}) \end{array}$	$\begin{array}{c} 0.83 \pm 0.47 \; (\text{stat.}) \pm 1.23 \; (\text{syst.}) \\ -5.23 \pm 2.13 \; (\text{stat.}) \pm 4.80 \; (\text{syst.}) \\ -1.85 \pm 1.71 \; (\text{stat.}) \pm 2.77 \; (\text{syst.}) \end{array}$

are summarized in Table V. The femtoscopic radii, λ parameters, and scattering parameters were extracted from one-dimensional correlation functions in terms of the invariant momentum difference. The scattering parameters of ΛK pairs in all three charge combinations (ΛK^+ , ΛK^- , and ΛK_S^0) were measured for the first time. The nonfemtoscopic backgrounds observed in the experimental data were described quantitatively with the THERMINATOR 2 event generator, and were found to result almost entirely from collective effects. Striking differences are observed in the ΛK^+ , ΛK^- , and ΛK_S^0 correlation functions, which are reflected in the unique set of scattering parameters extracted for each. These scattering parameters indicate that the strong force is repulsive in the ΛK^+ interaction and attractive in the ΛK^- interaction, and suggest that the interaction is also attractive in the ΛK_{S}^{0} system. This effect could be due to different quark-antiquark interactions between the pairs, or from different net strangeness present in each system. The extracted source radii describing the ΛK systems are larger than expected from naive extrapolation of identical particle femtoscopic studies. This effect is interpreted as resulting from the separation in space-time of the single-particle Λ and K source distributions (i.e., the emission asymmetry of the source), which is confirmed by the spherical harmonics decomposition of the correlation functions.

ACKNOWLEDGMENTS

The ALICE Collaboration thanks all its engineers and technicians for their invaluable contributions to the construction of the experiment and the CERN accelerator teams for the outstanding performance of the LHC complex. The AL-ICE Collaboration gratefully acknowledges the resources and support provided by all Grid centres and the Worldwide LHC Computing Grid (WLCG) collaboration. The ALICE Collaboration acknowledges the following funding agencies for their support in building and running the ALICE detector: A. I. Alikhanyan National Science Laboratory (Yerevan Physics Institute) Foundation (ANSL), State Committee of Science and World Federation of Scientists (WFS), Armenia; Austrian Academy of Sciences, Austrian Science Fund (FWF) [M 2467-N36] and Nationalstiftung für Forschung, Technologie und Entwicklung, Austria; Ministry of Communications and High Technologies, National Nuclear Research Center, Azerbaijan; Conselho Nacional de Desenvolvimento Científico e Tecnológico (CNPq), Financiadora de Estudos e Projetos (Finep), Fundação de Amparo à Pesquisa do Estado de São Paulo (FAPESP) and Universidade Federal do Rio Grande do Sul (UFRGS), Brazil; Ministry of Education of China (MOEC), Ministry of Science & Technology of China (MSTC) and National Natural Science Foundation of China (NSFC), China; Ministry of Science and Education and Croatian Science Foundation, Croatia; Centro de Aplicaciones Tecnológicas y Desarrollo Nuclear (CEADEN), Cubaenergía, Cuba; Ministry of Education, Youth and Sports of the Czech Republic, Czech Republic; The Danish Council for Independent Research | Natural Sciences, the VILLUM FONDEN and Danish National Research Foundation (DNRF), Denmark; Helsinki Institute of Physics (HIP), Finland; Commissariat à l'Energie Atomique (CEA) and Institut National de Physique Nucléaire et de Physique des Particules (IN2P3) and Centre National de la Recherche Scientifique (CNRS), France; Bundesministerium für Bildung und Forschung (BMBF) and GSI Helmholtzzentrum für Schwerionenforschung GmbH, Germany; General Secretariat for Research and Technology, Ministry of Education, Research and Religions, Greece; National Research, Development and Innovation Office, Hungary; Department of Atomic Energy Government of India (DAE), Department of Science and Technology, Government of India (DST), University Grants Commission, Government of India (UGC) and Council of Scientific and Industrial Research (CSIR), India; Indonesian Institute of Science, Indonesia; Centro Fermi-Museo Storico della Fisica e Centro Studi e Ricerche Enrico Fermi and Istituto Nazionale di Fisica Nucleare (INFN), Italy; Institute for Innovative Science and Technology, Nagasaki Institute of Applied Science (IIST), Japanese Ministry of Education, Culture, Sports, Science and Technology (MEXT) and Japan Society for the Promotion of Science (JSPS) KAKENHI, Japan; Consejo Nacional de Ciencia (CONACYT) y Tecnología, through Fondo de Cooperación Internacional en Ciencia y Tecnología (FONCICYT) and Dirección General de Asuntos del Personal Academico (DGAPA), Mexico; Nederlandse Organisatie voor Wetenschappelijk Onderzoek (NWO), Netherlands; The Research Council of Norway, Norway; Commission on Science and Technology for Sustainable Development in the South (COM-SATS), Pakistan; Pontificia Universidad Católica del Perú, Peru; Ministry of Science and Higher Education, National Science Centre and WUT ID-UB, Poland; Korea Institute of Science and Technology Information and National Research Foundation of Korea (NRF), Republic of Korea; Ministry of Education and Scientific Research, Institute of Atomic Physics and Ministry of Research and Innovation and Institute of Atomic Physics, Romania; Joint Institute for Nuclear Research (JINR), Ministry of Education and Science of the Russian Federation, National Research Centre Kurchatov Institute, Russian Science Foundation and Russian Foundation for Basic Research, Russia; Ministry of Education, Science, Research and Sport of the Slovak Republic, Slovakia; National Research Foundation of South Africa, South Africa; Swedish Research Council (VR) and Knut & Alice Wallenberg Foundation (KAW), Sweden; European Organization for Nuclear Research, Switzerland; Suranaree University of Technology (SUT), National Science and Technology Development Agency (NSDTA) and Office of the Higher Education Commission under NRU project of Thailand, Thailand; Turkish Atomic Energy Agency (TAEK), Turkey; National Academy of Sciences of Ukraine, Ukraine; Science and Technology Facilities Council (STFC), United Kingdom; and National Science Foundation of the United States of America (NSF) and United States Department of Energy, Office of Nuclear Physics (DOE NP), United States of America.

APPENDIX A: STAVINSKIY REFERENCE METHOD

Another option for obtaining the reference distribution, $B(k^*)$, is to use, what will be referred to as, the "Stavinskiy method" [34]. The method was first proposed to handle the

case of one event femtoscopy, and has been suggested for use in eliminating momentum conservation effects in the reference distribution [1]. The method is appropriate for collisions between symmetric projectiles, at sufficiently large energy, with a detector which is symmetrical with respect to the transformation $\mathbf{r} \rightarrow -\mathbf{r}$. The use of this method in a threedimensional analysis of two-pion correlations produced, in comparison to the event mixing results, an increase of 6% for R_{side} at low- k_T and up to 4% for R_{out} and R_{long} [42]. The purpose of using the Stavinskiy method in this ΛK analysis is to rid the correlation functions of the nonfemtoscopic background. More specifically, the intent is to handle background contributions from elliptic flow, and other sources having reflection symmetry in the transverse plane. With the Stavinskiy method, mixed-event pairs are not used for the reference distribution; instead, same-event pseudopairs, formed by rotating one particle in a real pair by 180° in the transverse plane, are used [35]. This rotation rids the pairs of any femtoscopic correlation, while maintaining correlations due to elliptic flow (and other suitably symmetric contributors). Care needs to be taken in treating the pseudopairs exactly like the real pairs; e. g., the pseudopairs should be exposed to the same pair rejection procedures used in the analysis on the real pairs. The results of correctly implementing such a procedure are shown in Fig. 7. The figure demonstrates, for the ΛK^+ system, that the Stavinskiy method is effective in flattening the correlation function in the region where no femtoscopic signal is expected. This procedure flattens the nonfemtoscopic background equally well for the ΛK^- system, but is less effective for the ΛK_s^0 system.

APPENDIX B: STRONG AND COULOMB FITTER

When modeling systems which include both strong and Coulomb effects, Eq. (5) is no longer valid, and there exists no analytical form with which to fit. To model such a system, a more fundamental approach must be taken, beginning with Eq. (2) and using the two-particle wave function which includes both strong and Coulomb interactions [43],

$$\Psi_{\mathbf{k}^*}(\mathbf{r}^*) = e^{i\delta_c} \sqrt{A_c(\eta)} \bigg[e^{i\mathbf{k}^* \times \mathbf{r}^*} F(-i\eta, 1, i\xi) + f_c(k^*) \frac{\tilde{G}(\rho, \eta)}{r^*} \bigg], \quad (B1)$$

where $\rho = k^* r^*$, $\eta = (k^* a_c)^{-1}$, $\xi = \mathbf{k}^* \times \mathbf{r}^* + k^* r^* \equiv \rho(1 + \cos \theta^*)$, and $a_c = (\mu z_1 z_2 e^2)^{-1}$ is the two-particle Bohr radius (including the sign of the interaction). Furthermore, δ_c is the Coulomb *s*-wave phase shift, $A_c(\eta)$ is the Coulomb penetration factor, $\tilde{G} = \sqrt{A_c}(G_0 + iF_0)$ is a combination of the regular (F_0) and singular (G_0) *s*-wave Coulomb functions. Finally, $f_c(k^*)$ is the *s*-wave scattering amplitude,

$$f_c(k^*) = \left[\frac{1}{f_0} + \frac{1}{2}d_0k^{*2} - \frac{2}{a_c}h(\eta) - ik^*A_c(\eta)\right]^{-1}, \quad (B2)$$

where the "*h*-function," $h(\eta)$, is expressed through the digamma function, $\psi(z) = \Gamma'(z)/\Gamma(z)$ as

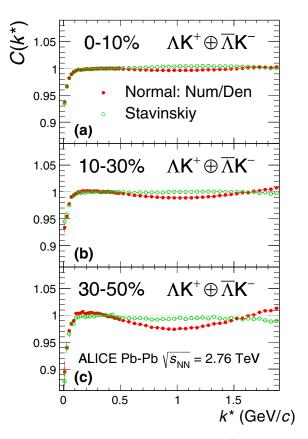


FIG. 7. Correlation functions for the $\Lambda K^+ \oplus \overline{\Lambda} K^-$ system built using the Stavinskiy method for 0–10%, 10–30%, and 30–50% centrality intervals. Closed symbols represent correlations built using the normal mixed-event reference distribution, while open symbols represent correlations formed using the Stavinskiy same-event pseudopairs as a reference. Statistical (lines) and systematic (boxes) uncertainties are shown.

In this case, the λ parameter may be included as

$$C(\mathbf{k}^*) = (1 - \lambda) + \lambda \int S(\mathbf{r}^*) \left| \Psi_{\mathbf{k}^*}^S(\mathbf{r}^*) \right|^2 d^3 r^*.$$
(B4)

To build a fit function for a system including both strong and Coulomb interactions two related options were considered. The first option was to numerically integrate Eq. (2). The second option was to simulate a large sample of particle pairs, calculate the wave function describing the interaction, and average to obtain the integral in Eq. (2). For this analysis, the latter option was adopted.

APPENDIX C: RELATIVE EMISSION SHIFTS WITH THERMINATOR 2

Figure 8 shows ΛK^+ results from the THERMINATOR 2 event generator for an impact parameter of b = 2 fm. As THERMINATOR 2 does not include any final state effects, the femtoscopic correlation was introduced by assuming a set of scattering parameters (Re f_0 , Im f_0 , d_0) = (-0.60 fm, 0.51 fm, 0.83 fm) and weighting the pairs in the signal distribution with the modulus squared of the two-particle wave function, $|\Psi|^2$.

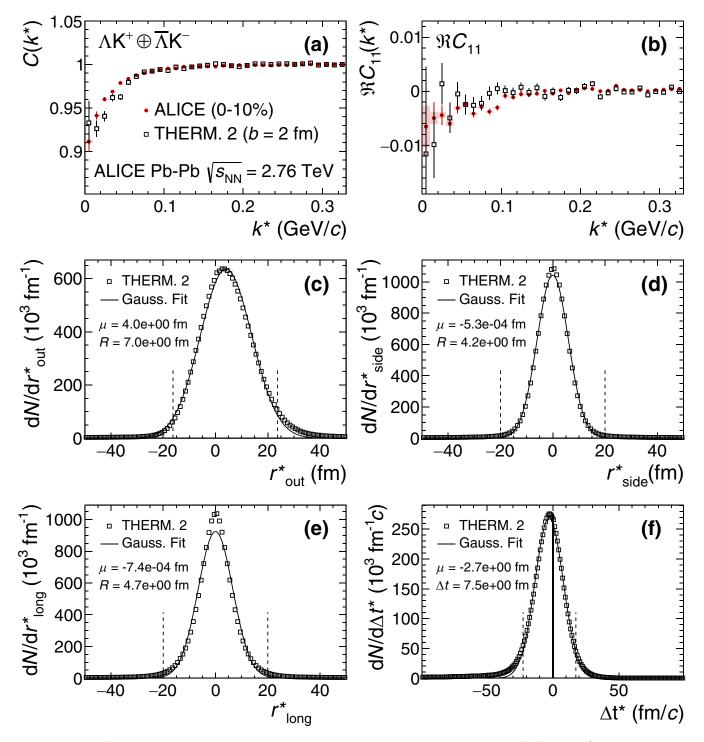


FIG. 8. Results from the THERMINATOR 2 simulation implemented with an impact parameter b = 2 fm for the ΛK^+ pair system. Where experimental data are shown, lines represent statistical uncertainties, while boxes represent systematic uncertainties. (a) the one-dimensional correlation function from THERMINATOR 2 together with the experimental data. (b) the ReC₁₁ component of a spherical harmonic decomposition of the THERMINATOR 2 simulation together with the experimental data. The other four panels show the source distribution from the simulation in the (c) out, (d) side, and (e) long directions, as well as (f) the temporal characteristics, all in the PRF. The source distributions have all been fitted with a Gaussian form over the regions contained within the dashed lines, the results of which are printed within the respective plots.

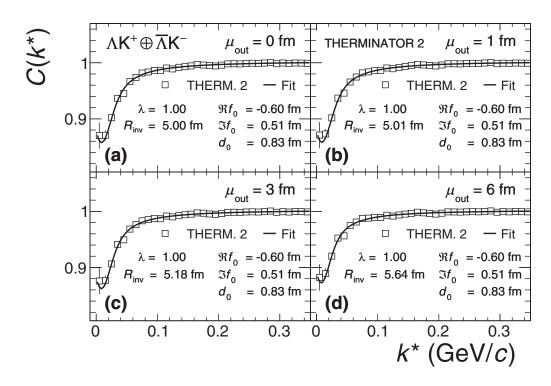


FIG. 9. Probing the effect of varying the source shift in the outward direction, μ_{out} , within the THERMINATOR 2 framework. To achieve this, particle pairs are formed from the simulation, but with altered spatial characteristics achieved by drawing the out, side, and long components from predetermined Gaussian distributions. The sources in all three directions are Gaussians of width 5 fm. The distributions used for the side and long direction are centered at the origin, while the shift in the outward direction, μ_{out} , is varied. The plots show fits resulting from sources with μ_{out} increasing from 0 to 6 fm. The effect of increasing μ_{out} clearly increases the effective radius extracted in the fit.

The top row of Fig. 8 shows the experimental $\Lambda K^+ \oplus \overline{\Lambda} K^-$ data together with the simulation results [Fig. 8(a)] for the one-dimensional correlation function and [Fig. 8(b)] for the real part of the l = 1, m = 1 component, $\text{Re}C_{11}$, of the spherical harmonic decomposition. The other four plots in Fig. 8 show the two-particle emission function (i.e., the pair separation distributions) from the simulation in the [Fig. 8(c)] out (r_{out}^*) , [Fig. 8(d)] side (r_{side}^*) , and [Fig. 8(e)] long (r_{long}^*) directions, as well as [Fig. 8(f)] the temporal characteristics of the source (Δt^*) , all measured in the PRF. The source distributions have all been fitted with a Gaussian form, the results of which are printed within the respective plots. One immediately sees a significant spatial shift in the out direction, $\mu_{out} \approx 4$ fm, and negligible shift in the other two directions, $\mu_{side} \approx \mu_{long} \approx 0$ fm. In other words, the figure demonstrates that, within the THERMINATOR 2 model, the Λ is, on average, emitted further out than its *K* partner. Additionally, the figure shows a nonzero temporal shift, $\mu_{\Delta t} \approx -2.7$ fm/*c*, signifying that the Λ is, on average, emitted earlier than its *K* partner within the model.

This section concludes with a brief look at how a spatial separation of the single particle sources affects the radii extracted from a femtoscopic analysis. To achieve this, THERMINATOR 2 is used in a similar fashion as described

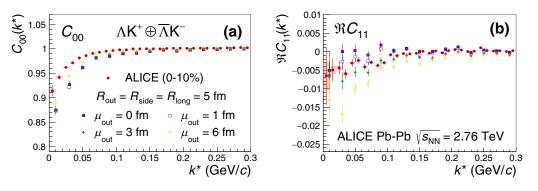


FIG. 10. Spherical harmonics components (left) C_{00} and (right) Re C_{11} of the ΛK^+ correlation function for the 0–10% centrality interval shown with results from the THERMINATOR 2 simulation implemented with different shifts in the outward direction, μ_{out} , as described in the text. Statistical (lines) and systematic (boxes) uncertainties are shown for the experimental data.

above, but with one important difference. Instead of taking the source information from THERMINATOR 2, the source is drawn from a predetermined Gaussian distribution. In all, $R_{\text{out}} = R_{\text{side}} = R_{\text{long}} = 5$ fm, and $\mu_{\text{side}} = \mu_{\text{long}} = 0$ fm. The cases of $\mu_{out} = 0$ fm, $\mu_{out} = 1$ fm, $\mu_{out} = 3$ fm, and $\mu_{out} =$ 6 fm were studied within the simulation. Note that within this implementation there is no time difference in the emission of the Λ and K particles. For each, a one-dimensional correlation function is generated and fit with the Lednický model, as shown in Fig. 9. The scattering parameters are known precisely here, as they served as the weights used in the simulation, and are kept constant in the fit. The real component of the scattering length describes the effect of the strong interaction, and is very narrow in k^* ($k^* \lesssim 100 \text{ MeV}/c$). The imaginary component of the scattering length accounts for inelastic scattering channels, and produces a wide (hundreds

- M. A. Lisa, S. Pratt, R. Soltz, and U. Wiedemann, Femtoscopy in relativistic heavy ion collisions, Ann. Rev. Nucl. Part. Sci. 55, 357 (2005).
- [2] G. I. Kopylov and M. I. Podgoretsky, Correlations of identical particles emitted by highly excited nuclei, Sov. J. Nucl. Phys. 15, 219 (1972) [Yad. Fiz. 15, 392 (1972)].
- [3] M. A. Lisa and S. Pratt, Femtoscopically probing the freeze-out configuration in heavy ion collisions, in *Relativistic Heavy Ion Physics*, edited by R. Stock (Springer-Verlag, Berlin, Heidelberg, 2010).
- [4] A. N. Makhlin and Yu. M. Sinyukov, The hydrodynamics of hadron matter under a pion interferometric microscope, Z. Phys. C 39, 69 (1988).
- [5] S. V. Akkelin and Yu. M. Sinyukov, The HBT-interferometry of expanding sources, Phys. Lett. B 356, 525 (1995).
- [6] F. Retiere and M. A. Lisa, Observable implications of geometrical and dynamical aspects of freeze-out in heavy ion collisions, Phys. Rev. C 70, 044907 (2004).
- [7] A. Kisiel, Non-identical particle femtoscopy at $\sqrt{s_{NN}} = 200$ GeV in hydrodynamics with statistical hadronization, Phys. Rev. C **81**, 064906 (2010).
- [8] R. Lednický, V. L. Lyuboshitz, B. Erazmus, and D. Nouais, How to measure which sort of particles was emitted earlier and which later, Phys. Lett. B 373, 30 (1996).
- [9] S. Voloshin, R. Lednický, S. Panitkin, and N. Xu, Relative Space-Time Asymmetries in Pion and Nucleon Production in Noncentral Nucleus-Nucleus Collisions at High Energies, Phys. Rev. Lett. **79**, 4766 (1997).
- [10] Y.-R. Liu and S.-L. Zhu, Meson-baryon scattering lengths in HBχ PT, Phys. Rev. D 75, 034003 (2007).
- [11] M. Mai, P. C. Bruns, B. Kubis, and Ulf-G. Meißner, Aspects of meson-baryon scattering in three- and two-flavor chiral perturbation theory, Phys. Rev. D 80, 094006 (2009).
- [12] W. E. Humphrey and R. R. Ross, Low-energy interactions of K⁻ mesons in hydrogen, Phys. Rev. 127, 1305 (1962).
- [13] D. Hadjimichef, J. Haidenbauer, and G. Krein, Short-range repulsion and isospin dependence in the kaon-nucleon (KN) system, Phys. Rev. C 66, 055214 (2002).
- [14] Y. Ikeda, T. Hyodo, and W. Weise, Chiral SU(3) theory of antikaon–nucleon interactions with improved threshold constraints, Nucl. Phys. A 881, 98 (2012).

of MeV/c) negative correlation which goes to zero at $k^* = 0$ MeV/c. The interplay of these two components determines the final shape of the correlation function; in the case of Fig. 9, although both $\operatorname{Re}(f_0)$ and $\operatorname{Im}(f_0)$ lead to a suppression, the combination of these distinct contributions results in a rise of the correlation function at low k^* (while still remaining less than unity). For the fit, only the extracted one-dimensional source size is of interest here, so the λ parameter is also fixed at unity. The figure demonstrates that as the separation μ_{out} increases, so do the extracted femtoscopic radii. Figure 10 shows, together with the experimental ΛK^+ data, the effect of increasing μ_{out} on the spherical harmonic l = 0, m = 0 component, C_{00} , and on the real part of the l = 1, m = 1 component, ReC₁₁. The figures shows that as μ_{out} increases, so does the magnitude of the ReC₁₁ signal.

- [15] S. Acharya *et al.* (ALICE Collaboration), Scattering Studies with Low-Energy Kaon-Proton Femtoscopy in Proton-Proton Collisions at the LHC, Phys. Rev. Lett. **124**, 092301 (2020).
- [16] R. Lednický and V. L. Lyuboshitz, Final state interaction effect on pairing correlations between particles with small relative momenta, Sov. J. Nucl. Phys. **35**, 770 (1982) [Yad. Fiz. **35**, 1316 (1981)].
- [17] M. Chojnacki, A. Kisiel, W. Florkowski, and W. Broniowski, THERMINATOR 2: THERMal heavy IoN generATOR 2, Comput. Phys. Commun. 183, 746 (2012).
- [18] K. Aamodt *et al.* (ALICE Collaboration), The ALICE experiment at the CERN LHC, JINST 3, S08002 (2008).
- [19] B. Abelev *et al.* (ALICE Collaboration), Centrality determination of Pb–Pb collisions at $\sqrt{s_{NN}} = 2.76$ TeV with ALICE, Phys. Rev. C **88**, 044909 (2013).
- [20] J. Alme *et al.*, The ALICE TPC, a large 3-dimensional tracking device with fast readout for ultra-high multiplicity events, Nucl. Instrum. Methods Phys. Res. Sect. A **622**, 316 (2010).
- [21] B. Abelev *et al.* (ALICE Collaboration), Technical design report for the upgrade of the ALICE inner tracking system, J. Phys. G 41, 087002 (2014).
- [22] B. Abelev *et al.* (ALICE Collaboration), Performance of the ALICE experiment at the CERN LHC, Int. J. Mod. Phys. A 29, 1430044 (2014).
- [23] A. Akindinov *et al.*, Performance of the ALICE Time-Of-Flight detector at the LHC, Eur. Phys. J. Plus **128**, 44 (2013).
- [24] X.-N. Wang and M. Gyulassy, HIJING: A Monte Carlo model for multiple jet production in pp, pA, and AA collisions, Phys. Rev. D 44, 3501 (1991).
- [25] R. Brun, F. Bruyant, F. Carminati, S. Giani, M. Maire, A. McPherson, G. Patrick, and L. Urban, *GEANT: Detector Description and Simulation Tool; Oct 1994*, CERN Program Library (CERN, Geneva, 1993).
- [26] S. Acharya *et al.* (ALICE Collaboration), Kaon femtoscopy in Pb–Pb collisions at $\sqrt{s_{NN}} = 2.76$ TeV, Phys. Rev. C **96**, 064613 (2017).
- [27] M. Tanabashi *et al.* (Particle Data Group Collaboration), Review of particle physics, Phys. Rev. D 98, 030001 (2018).
- [28] S. E. Koonin, Proton pictures of high-energy nuclear collisions, Phys. Lett. B 70, 43 (1977).

- [29] S. Pratt, T. Csörgő, and J. Zimányi, Detailed predictions for two-pion correlations in ultrarelativistic heavy-ion collisions, Phys. Rev. C 42, 2646 (1990).
- [30] G. I. Kopylov, Like particle correlations as a tool to study the multiple production mechanism, Phys. Lett. B 50, 472 (1974).
- [31] A. Kisiel, H. Zbroszczyk, and M. Szymański, Extracting baryon-antibaryon strong-interaction potentials from pA femtoscopic correlation functions, Phys. Rev. C 89, 054916 (2014).
- [32] S. Acharya *et al.* (ALICE Collaboration), p–p, p– Λ , and $\Lambda -\Lambda$ correlations studied via femtoscopy in pp reactions at $\sqrt{s} = 7$ TeV, Phys. Rev. C **99**, 024001 (2019).
- [33] A. Kisiel, Non-identical particle correlation analysis in the presence of non-femtoscopic correlations, Acta Phys. Pol. B 48, 717 (2017).
- [34] A. Stavinskiy *et al.*, Some new aspects of femtoscopy at high energy, Nukleonika **49**, S23 (2004).
- [35] K. Aamodt *et al.* (ALICE Collaboration), Two-pion Bose-Einstein correlations in pp collisions at $\sqrt{s} = 900 \text{ GeV}$, Phys. Rev. D **82**, 052001 (2010).
- [36] J. Adam *et al.* (ALICE Collaboration), One-dimensional pion, kaon, and proton femtoscopy in Pb–Pb collisions at $\sqrt{s_{NN}} = 2.76$ TeV, Phys. Rev. C **92**, 054908 (2015).

- [37] A. Kisiel, M. Gałażyn, and P. Bożek, Pion, kaon, and proton femtoscopy in Pb–Pb collisions at $\sqrt{s_{NN}} = 2.76$ TeV modeled in (3+1)D hydrodynamics, Phys. Rev. C **90**, 064914 (2014).
- [38] Z. Chajęcki and M. A. Lisa, Global conservation laws and femtoscopy of small systems, Phys. Rev. C 78, 064903 (2008).
- [39] D. A. Brown, A. Enokizono, M. Heffner, R. Soltz, P. Danielewicz, and S. Pratt, Imaging three dimensional two-particle correlations for heavy-ion reaction studies, Phys. Rev. C 72, 054902 (2005).
- [40] A. Kisiel and D. A. Brown, Efficient and robust calculation of femtoscopic correlation functions in spherical harmonics directly from the raw pairs measured in heavy-ion collisions, Phys. Rev. C 80, 064911 (2009).
- [41] F. James and M. Roos, Minuit—A system for function minimization and analysis of the parameter errors and correlations, Comput. Phys. Commun. 10, 343 (1975).
- [42] K. Aamodt *et al.* (ALICE Collaboration), Two-pion Bose-Einstein correlations in central Pb–Pb collisions at $\sqrt{s_{NN}} = 2.76$ TeV, Phys. Lett. B **696**, 328 (2011).
- [43] R. Lednický, Finite-size effects on two-particle production in continuous and discrete spectrum, Phys. Part. Nucl. 40, 307 (2009).

S. Acharya,¹⁴¹ D. Adamová,⁵⁵ A. Adler,⁷⁴ J. Adolfsson,⁸¹ M. M. Aggarval,¹⁰⁰ G. Aglieri Rinella,³⁴ M. Agnello,³⁰
 N. Agrawal,^{10,54} Z. Ahammed,¹⁴¹ S. Ahmad,¹⁶ S. U. Ahn,⁷⁵ Z. Akbar,⁷¹ A. Akindinov,⁹² M. Al-Turany,¹⁰⁷ S. N. Alam,^{40,141}
 D. S. D. Albuquerque,¹²² D. Aleksandrov,⁸⁸ B. Alessandro,⁵⁹ H. M. Alfanda,⁹ R. Alfaro Molina,⁷¹ B. Ali,¹⁶ Y. Ali,¹⁴
 A. Aikin,^{10,26,54} A. Alkin,^{2,34} J. Alme,²¹ T. Alt,⁶¹ L. Altenkamper,²¹ I. Altsybeev,¹¹³ M. N. Anaam,⁶ C. Andrei,⁴⁸ D. Andreou,¹⁴
 A. Andronic,¹⁴⁴ M. Angeletti,³⁴ V. Anguelov,¹⁰⁴ C. Anson,¹⁵ T. Antičić,¹⁰⁹ F. Antinori,⁵⁷ P. Antonioli,⁵⁴ N. Apadula,⁸⁰
 L. Aphecetche,¹¹⁵ H. Appelshäuser,⁶⁶ S. S. Arcelli,²⁶ R. Arnaldi,⁵⁹ M. Arratia,⁸⁰ I. C. Arsene,²⁰ M. Arslandok,¹⁰⁴
 R. Bailhache,⁶⁸ R. Bala,¹⁰¹ A. Bablino,³⁰ A. Badisser,¹³⁷ M. B. Mall,⁴³ S. Balouza,¹⁰⁰ D. Banerjee,² R. Barbera,²⁷ L. Barioglio,²⁵
 G. G. Barnaföldi,¹⁴⁵ L. S. Barnby,⁹⁴ V. Barret,¹³⁴ P. Bartalini,⁶ C. Bartels,¹²⁷ K. Barth,⁴⁴ E. Betrusch,⁶⁶ F. Baruffaldi,²⁸
 N. Bastid,¹⁴⁴ S. Basu,¹⁴³ G. Belixov,¹¹⁵ A. D. C. Bell Hechavarrai,¹⁴⁴ H. Bellwira,¹³ R. Beledwe,¹² J. C. Beatrie,¹⁴⁶
 C. Bedda,⁶ N. K. Bachera,¹⁰¹ I. Belixov,¹¹⁶ A. D. C. Bell Hechavarrai,¹⁴⁴ F. Bellini,³⁴ R. Bellwizel,¹²⁵ N. Bianchi,⁵⁵ N. Bianchi,⁵⁷ J. Bielčkov,⁴⁵ A. Bilandzi,¹⁰⁰ G. Bioru-⁴⁵ R. Biswas,³ J. S. Biswas,³ J. T. Blari,¹¹⁰ D. Blaus,⁸ C. Blume,⁶⁸
 G. Boca,¹⁴⁵ S. Beole,²⁵ A. Bercuci,⁴⁸ Y. Berdnikov,⁹⁸ D. Berenyi,⁴⁴⁵ A. Bolozdynya,⁹³ M. Bombara,⁸ G. Bonomi,⁵⁵
 J. Biclčkikov,⁴⁵ A. Bilandzi,¹⁰⁰ G. Binot-⁴⁵ R. Biswas,³ S. Biswas,³ J. T. Blari,¹¹⁰ D. Blaus,⁸⁸ C. Blume,⁶⁶
 G. Boca,¹⁴⁹ F. Bock,⁹⁶ A. Bogdanov,⁹³ S. Boi,³² J. Bok,⁶¹ L. Boldizsár,⁴⁵ A. Bolozdynya,⁹³ M. Bombara,⁸ G. B

A. Feliciello,⁵⁹ G. Feofilov,¹¹³ A. Fernández Téllez,⁴⁵ A. Ferrero,¹³⁷ A. Ferretti,²⁵ A. Festanti,³⁴ V. J. G. Feuillard,¹⁰⁴
J. Figiel,¹¹⁸ S. Filchagin,¹⁰⁹ D. Finogeev,⁶² F. M. Fionda,²¹ G. Fiorenza,⁵³ F. Flor,¹²⁵ A. N. Flores,¹¹⁹ S. Foertsch,⁷² P. Foka,¹⁰⁷ S. Fokin,⁸⁸ E. Fragiacomo,⁶⁰ U. Frankenfeld,¹⁰⁷ U. Fuchs,³⁴ C. Furget,⁷⁹ A. Furs,⁶² M. Fusco Girard,²⁹ J. J. Gaardhøje,⁸⁹
M. Gagliardi,²⁵ A. M. Gago,¹¹² A. Gal,¹³⁶ C. D. Galvan,¹²⁰ P. Ganoti,⁸⁴ C. Garabatos,¹⁰⁷ J. R. A. Garcia,⁴⁵ E. Garcia-Solis,¹¹ K. Garg,¹¹⁵ C. Gargiulo,³⁴ A. Garibli,⁸⁷ K. Garner,¹⁴⁴ P. Gasik,^{105,107} E. F. Gauger,¹¹⁹ M. B. Gay Ducati,⁷⁰ M. Germain,¹¹⁵ J. Ghosh,¹¹⁰ P. Ghosh,¹⁴¹ S. K. Ghosh,³ M. Giacalone,²⁶ P. Gianotti,⁵² P. Giubellino,^{59,107} P. Giubilato,²⁸ A. M. C. Glaenzer,¹³⁷
P. Glässel,¹⁰⁴ A. Gomez Ramirez,⁷⁴ V. Gonzalez,^{107,143} L. H. González-Trueba,⁷¹ S. Gorbunov,³⁹ L. Görlich,¹¹⁸ A. Goswami,⁴⁹ S. Gotovac,³⁵ V. Grabski,⁷¹ L. K. Graczykowski,¹⁴² K. L. Graham,¹¹¹ L. Greiner,⁸⁰ A. Grelli,⁶³ C. Grigoras,³⁴ V. Grigoriev,⁹³ A. Grigoryan,¹ S. Grigoryan,⁷⁵ O. S. Groettvik,²¹ F. Grosa,^{30,59} J. F. Grosse-Oetringhaus,³⁴ R. Grosso,¹⁰⁷ R. Guernane,⁷⁹ M. Guittiere,¹¹⁵ K. Gulbrandsen,⁸⁹ T. Gunji,¹³² A. Gupta,¹⁰¹ R. Gupta,¹⁰¹ I. B. Guzman,⁴⁵ R. Haake,¹⁴⁶ M. K. Habib,¹⁰⁷ C. Hadjidakis,⁷⁸ H. Hamagaki,⁸² G. Hamar,¹⁴⁵ M. Hamid,⁶ R. Hannigan,¹¹⁹ M. R. Haque,^{63,86} A. Harlenderova,¹⁰⁷ J. W. Harris,¹⁴⁶ A. Harton,¹¹ I. A. Hasenbichler,³⁴ H. Hassan,⁹⁶ O. U. Hassan,¹⁴ D. Hatzifotiadou,^{10,54} P. Hauer,⁴³ M. Ivanov,¹⁰⁷ V. Ivanov,⁹⁸ V. Izucheev,⁹¹ B. Jacak,⁸⁰ N. Jacazio,^{34,54} P. M. Jacobs,⁸⁰ S. Jadlovska,¹¹⁷ J. Jadlovsky,¹¹⁷ S. Jaelani,⁶³ C. Jahnke,¹²¹ M. J. Jakubowska,¹⁴² M. A. Janik,¹⁴² T. Janson,⁷⁴ M. Jercic,⁹⁹ O. Jevons,¹¹¹ M. Jin,¹²⁵ F. Jonas,^{96,144} S. Jaelani,⁶³ C. Jahnke,¹²¹ M. J. Jakubowska,¹⁴² M. A. Janik,¹⁴² T. Janson,⁷⁴ M. Jercic,⁹⁹ O. Jevons,¹¹¹ M. Jin,¹²⁵ F. Jonas,^{96,144} P. G. Jones,¹¹¹ J. Jung,⁶⁸ M. Jung,⁶⁸ A. Jusko,¹¹¹ P. Kalinak,⁶⁴ A. Kalweit,³⁴ V. Kaplin,⁹³ S. Kar,⁶ A. Karasu Uysal,⁷⁷ D. Karatovic,⁹⁹ O. Karavichev,⁶² T. Karavicheva,⁶² P. Karczmarczyk,³⁴ E. Karpechev,⁶² A. Kazantsev,⁸⁸ U. Kebschull,⁷⁴ R. Keidel,⁴⁷ M. Keil,³⁴ B. Ketzer,⁴³ Z. Khabanova,⁹⁰ A. M. Khan,⁶ S. Khan,¹⁶ S. A. Khan,¹⁴¹ A. Khanzadeev,⁹⁸ Y. Kharlov,⁹¹ A. Khatun,¹⁶ A. Khuntia,¹¹⁸ B. Kileng,³⁶ B. Kim,⁶¹ B. Kim,¹³³ D. Kim,¹⁴⁷ D. J. Kim,¹²⁶ E. J. Kim,⁷³ H. Kim,¹⁷ J. Kim,¹⁴⁷ J. S. Kisel,¹⁴ J. Kim,¹⁰⁴ J. Kim,¹⁴⁷ J. Kim,⁷³ M. Kim,¹⁰⁴ S. Kim,¹⁸ T. Kim,¹⁴⁷ T. Kim,¹⁴⁷ S. Kirsch,⁶⁸ I. Kisel,³⁹ S. Kiselev,⁹² A. Kisiel,¹⁴² J. L. Klay,⁵ C. Klein,⁶⁸ J. Klein,^{34,59} S. Klein,⁸⁰ C. Klein-Bösing,¹⁴⁴ M. Kleiner,⁶⁸ A. Kluge,³⁴ M. L. Knichel,³⁴ A. G. Knospe,¹²⁵ C. Kobdaj,¹¹⁶ M. K. Köhler,¹⁰⁴ T. Kollegger,¹⁰⁷ A. Kondratyev,⁷⁵ N. Kondratyeva,⁹³ E. Kondratyuk,⁹¹ J. Konig,⁶⁸ S. A. Konigstorfer,¹⁰⁵ P. J. Konopka,³⁴ G. Kornakov,¹⁴² L. Koska,¹¹⁷ O. Kovalenko,⁸⁵ V. Kovalenko,¹¹³ M. Kowalski,¹¹⁸ I. Králik,⁶⁴ A. Kravčáková,³⁸ L. Kreis,¹⁰⁷ M. Krivda,^{64,111} F. Krizek,⁹⁵ K. Krizkova Gajdosova,³⁷ M. Krüger,⁶⁸ E. Kryshen⁹⁸ M. Krzewicki,³⁹ A. M. Kubera⁹⁷ V. Kučera^{34,61} C. Kuhn¹³⁶ P. G. Kujier⁹⁰ L. Kumar¹⁰⁰ S. Kundu⁸⁶ M. Kowalski,¹¹⁸ I. Králik,⁶⁴ A. Kravčáková,³⁶ L. Kreis,¹⁰⁷ M. Krivda,^{64,111} F. Krizek,⁹⁵ K. Krizkova Gajdosova,⁵⁷ M. Krüger,⁶⁸ E. Kryshen,⁹⁸ M. Krzewicki,³⁹ A. M. Kubera,⁹⁷ V. Kučera,^{34,61} C. Kuhn,¹³⁶ P. G. Kuijer,⁹⁰ L. Kumar,¹⁰⁰ S. Kundu,⁸⁶ P. Kurashvili,⁸⁵ A. Kurepin,⁶² A. B. Kurepin,⁶² A. Kuryakin,¹⁰⁹ S. Kushpil,⁹⁵ J. Kvapil,¹¹¹ M. J. Kweon,⁶¹ J. Y. Kwon,⁶¹ Y. Kwon,¹⁴⁷ S. L. La Pointe,³⁹ P. La Rocca,²⁷ Y. S. Lai,⁸⁰ M. Lamanna,³⁴ R. Langoy,¹²⁹ K. Lapidus,³⁴ A. Lardeux,²⁰ P. Larionov,⁵² E. Laudi,³⁴ R. Lavicka,³⁷ T. Lazareva,¹¹³ R. Lea,²⁴ L. Leardini,¹⁰⁴ J. Lee,¹³³ S. Lee,¹⁴⁷ F. Lehas,⁹⁰ S. Lehner,¹¹⁴ J. Lehrbach,³⁹ R. C. Lemmon,⁹⁴ I. León Monzón,¹²⁰ E. D. Lesser,¹⁹ M. Lettrich,³⁴ P. Lévai,¹⁴⁵ X. Li,¹² X. L. Li,⁶ J. Lien,¹²⁹ R. Lietava,¹¹¹ B. Lim,¹⁷ V. Lindenstruth,³⁹ A. Lindner,⁴⁸ C. Lippmann,¹⁰⁷ M. A. Lisa,⁹⁷ A. Liu,¹⁹ J. Liu,¹²⁷ S. Liu,⁹⁷ W. J. Llope,¹⁴³ I. M. Lofnes,²¹ V. Loginov,⁹³ C. Loizides,⁹⁶ P. Loncar,³⁵ J. A. Lopez,¹⁰⁴ X. Lopez,¹³⁴ E. López Torres,⁸ J. R. Luhder,¹⁴⁴ M. Lunardon,²⁸ G. Luparello,⁶⁰ Y. G. Ma,⁴⁰ A. Maevskaya,⁶² M. Mager,³⁴ S. M. Mahmood,²⁰ T. Mahmoud,⁴³ A. Maire,¹³⁶ R. D. Maika,^{146,c} M. Malaev,⁹⁸ O. W. Malik,²⁰ L. Malinina,^{75,4} D. Mal'Kevich,⁹² P. Malzacher,¹⁰⁷ A. Maire,¹³⁶ R. D. Majka,^{146,c} M. Malaev,⁹⁸ Q. W. Malik,²⁰ L. Malinina,^{75,d} D. Mal'Kevich,⁹² P. Malzacher,¹⁰⁷
G. Mandaglio,^{32,56} V. Manko,⁸⁸ F. Manso,¹³⁴ V. Manzari,⁵³ Y. Mao,⁶ M. Marchisone,¹³⁵ J. Mareš,⁶⁶ G. V. Margagliotti,²⁴
A. Margotti,⁵⁴ J. Margutti,⁶³ A. Marín,¹⁰⁷ C. Markert,¹¹⁹ M. Marquard,⁶⁸ C. D. Martin,²⁴ N. A. Martin,¹⁰⁴ P. Martinengo,³⁴
J. L. Martinez,¹²⁵ M. I. Martínez,⁴⁵ G. Martínez García,¹¹⁵ S. Masciocchi,¹⁰⁷ M. Masera,²⁵ A. Masoni,⁵⁵ L. Massacrier,⁷⁸ E. Masson,¹¹⁵ A. Mastroserio,^{53,138} A. M. Mathis,¹⁰⁵ O. Matonoha,⁸¹ P. F. T. Matuoka,¹²¹ A. Matyja,¹¹⁸ C. Mayer,¹¹⁸ E. Masson,¹¹⁵ A. Mastroserio,^{35,135} A. M. Mathis,¹⁶⁵ O. Matonoha,⁶¹ P. F. T. Matuoka,¹²¹ A. Matyja,¹¹⁶ C. Mayer,¹¹⁶ F. Mazzaschi,²⁵ M. Mazzilli,⁵³ M. A. Mazzoni,⁵⁸ A. F. Mechler,⁶⁸ F. Meddi,²² Y. Melikyan,^{62,93} A. Menchaca-Rocha,⁷¹
C. Mengke,⁶ E. Meninno,^{29,114} M. Meres,¹³ S. Mhlanga,¹²⁴ Y. Miake,¹³³ L. Micheletti,²⁵ L. C. Migliorin,¹³⁵ D. L. Mihaylov,¹⁰⁵ K. Mikhaylov,^{75,92} A. N. Mishra,⁶⁹ D. Miśkowiec,¹⁰⁷ A. Modak,³ N. Mohammadi,³⁴ A. P. Mohanty,⁶³ B. Mohanty,⁸⁶ M. Mohisin Khan,^{16,e} Z. Moravcova,⁸⁹ C. Mordasini,¹⁰⁵ D. A. Moreira De Godoy,¹⁴⁴ L. A. P. Moreno,⁴⁵ I. Morozov,⁶²
A. Morsch,³⁴ T. Mrnjavac,³⁴ V. Muccifora,⁵² E. Mudnic,³⁵ D. Mühlheim,¹⁴⁴ S. Muhuri,¹⁴¹ J. D. Mulligan,⁸⁰ M. G. Munhoz,¹²¹ R. H. Murzer,⁶⁸ H. Murakami,¹³² S. Murray,¹²⁴ L. Musa,³⁴ J. Musinsky,⁶⁴ C. J. Myers,¹²⁵ J. W. Myrcha,¹⁴² B. Naik,⁴⁹
 R. Nair,⁸⁵ B. K. Nandi,⁴⁹ R. Nania,^{10,54} E. Nappi,⁵³ M. U. Naru,¹⁴ A. F. Nassirpour,⁸¹ C. Nattrass,¹³⁰ R. Nayak,⁴⁹ T. K. Nayak, ⁸⁶ S. Nazarenko, ¹⁰⁹ A. Neagu, ²⁰ R. A. Negrao De Oliveira, ⁶⁸ L. Nellen, ⁶⁹ S. V. Nesbo, ³⁶ G. Neskovic, ³⁹ D. Nesterov, ¹¹³ L. T. Neumann, ¹⁴² B. S. Nielsen, ⁸⁹ S. Nikolaev, ⁸⁸ S. Nikulin, ⁸⁸ V. Nikulin, ⁹⁸ F. Noferini, ^{10,54} P. Nomokonov, ⁷⁵ J. Norman, ^{79,127} N. Novitzky, ¹³³ P. Nowakowski, ¹⁴² A. Nyanin, ⁸⁸ J. Nystrand, ²¹ M. Ogino, ⁸² A. Ohlson, ^{81,104} J. Oleniacz, ¹⁴² A. C. Oliveira Da Silva, ¹³⁰ M. H. Oliver, ¹⁴⁶ C. Oppedisano, ⁵⁹ A. Ortiz Velasquez, ⁶⁹ A. Oskarsson, ⁸¹ J. Otimowski, ¹¹⁸ K. O. Onvelas, ⁸² N. De Later and ⁸⁴ D. D. ¹⁴⁰ C. D. ¹⁴⁰ C. D. ¹⁴² C. ¹⁴⁴ C. ¹⁴⁴ C. ¹⁴⁴ C. ¹⁴⁵ C. ¹⁴ K. Oyama,⁸² Y. Pachmayer,¹⁰⁴ V. Pacik,⁸⁹ D. Pagano,¹⁴⁰ G. Paić,⁶⁹ J. Pan,¹⁴³ S. Panebianco,¹³⁷ P. Pareek,^{50,141} J. Park,⁶¹ J. E. Parkkila,¹²⁶ S. Parmar,¹⁰⁰ S. P. Pathak,¹²⁵ B. Paul,²³ J. Pazzini,¹⁴⁰ H. Pei,⁶ T. Peitzmann,⁶³ X. Peng,⁶ L. G. Pereira,⁷⁰ H. Pereira Da Costa,¹³⁷ D. Peresunko,⁸⁸ G. M. Perez,⁸ S. Perrin,¹³⁷ Y. Pestov,⁴ V. Petráček,³⁷ M. Petrovici,⁴⁸ R. P. Pezzi,⁷⁰ S. Piano,⁶⁰ M. Pikna,¹³ P. Pillot,¹¹⁵ O. Pinazza,^{34,54} L. Pinsky,¹²⁵ C. Pinto,²⁷ S. Pisano,^{10,52} D. Pistone,⁵⁶ M. Płoskoń,⁸⁰ M. Planinic,⁹⁹ F. Pliquett,⁶⁸ M. G. Poghosyan,⁹⁶ B. Polichtchouk,⁹¹ N. Poljak,⁹⁹ A. Pop,⁴⁸ S. Porteboeuf-Houssais,¹³⁴ V. Pozdniakov,⁷⁵ S. K. Prasad,³ R. Preghenella,⁵⁴ F. Prino,⁵⁹ C. A. Pruneau,¹⁴³ I. Pshenichnov,⁶² M. Puccio,³⁴ J. Putschke,¹⁴³

S. Qiu,⁹⁰ L. Quaglia,²⁵ R. E. Quishpe,¹²⁵ S. Ragoni,¹¹¹ S. Raha,³ S. Rajput,¹⁰¹ J. Rak,¹²⁶ A. Rakotozafindrabe,¹³⁷ L. Ramello,³¹ F. Rami, ¹³⁶ S. A. R. Ramirez, ⁴⁵ R. Raniwala, ¹⁰² S. Ramiwala, ¹⁰² S. S. Räsänen, ⁴⁴ R. Rath, ⁵⁰ V. Ratza, ⁴³ I. Ravasenga, ⁹⁰ K. F. Read, ^{96,130} A. R. Redelbach, ³⁹ K. Redlich, ^{85, f} A. Rehman, ²¹ P. Reichelt, ⁶⁸ F. Reidt, ³⁴ X. Ren, ⁶ R. Renfordt, ⁶⁸ Z. Rescakova, ³⁸ K. Reygers, ¹⁰⁴ V. Riabov, ⁹⁸ T. Richert, ^{81,89} M. Richter, ²⁰ P. Riedler, ³⁴ W. Riegler, ³⁴ F. Riggi, ²⁷ C. Ristea, ⁶⁷ R. Reise, ¹⁰⁴ S. Ratika, ¹⁰⁵ R. Reisel, ¹⁰⁵ R. Reisel, ¹⁰⁵ R. Reisel, ¹⁰⁶ R. Reisel, ¹⁰⁷ R. Reisel, ¹⁰⁸ R. Reisel, ¹⁰⁸ R. Reisel, ¹⁰⁹ R. Reisel, Z. Rescakova,³⁸ K. Reygers,¹⁰⁴ V. Riabov,⁹⁸ T. Richert,^{81,89} M. Richter,²⁰ P. Riedler,³⁴ W. Riegler,³⁴ F. Riggi,²⁷ C. Ristea,⁶⁷ S. P. Rode,⁵⁰ M. Rodríguez Cahuantzi,⁴⁵ K. Røed,²⁰ R. Rogalev,⁹¹ E. Rogochaya,⁷⁵ D. Rohr,³⁴ D. Röhrich,²¹ P. F. Rojas,⁴⁵ P. S. Rokita,¹⁴² F. Ronchetti,⁵² A. Rosano,⁵⁶ E. D. Rosas,⁶⁹ K. Roslon,¹⁴² A. Rossi,^{28,57} A. Rotondi,¹³⁹ A. Roy,⁵⁰ P. Roy,¹¹⁰ O. V. Rueda,⁸¹ R. Rui,²⁴ B. Rumyantsev,⁷⁵ A. Rustamov,⁸⁷ E. Ryabinkin,⁸⁸ Y. Ryabov,⁹⁸ A. Rybicki,¹¹⁸ H. Rytkonen,¹²⁶ O. A. M. Saarimaki,⁴⁴ S. Sadhu,¹⁴¹ S. Sadovsky,⁹¹ K. Šafařík,³⁷ S. K. Saha,¹⁴¹ B. Sahoo,⁴⁹ P. Sahoo,⁴⁹ R. Sahoo,⁵⁰ S. Sahoo,⁶⁵ P. K. Sahu,⁶⁵ J. Saini,¹⁴¹ S. Sakai,¹³³ S. Sambyal,¹⁰¹ V. Samsonov,^{93,98} D. Sarkar,¹⁴³ N. Sarkar,¹⁴¹ P. Sarma,⁴² V. M. Sarti,¹⁰⁵ M. H. P. Sas,⁶³ E. Scapparone,⁵⁴ J. Schambach,¹¹⁹ H. S. Scheid,⁶⁸ C. Schiaua,⁴⁸ R. Schicker,¹⁰⁴ A. Schmah,¹⁰⁴ C. Schmidt,¹⁰⁷ H. R. Schmidt,¹⁰³ M. O. Schmidt,¹⁰⁴ M. Schmidt,¹⁰³ N. V. Schmidt,^{68,96} A. R. Schier,¹³⁰ J. Schukraft,⁸⁹ Y. Schutz,¹³⁶ K. Schwarz,¹⁰⁷ K. Schweda,¹⁰⁷ G. Scioli,²⁶ E. Scomparin,⁵⁹ J. E. Seger,¹⁵ Y. Sekiguchi,¹³² D. Sekihata,¹³²
I. Selyuzhenkov,^{93,107} S. Senyukov,¹³⁶ D. Serebryakov,⁶² A. Sevcenco,⁶⁷ A. Shabanov,⁶² A. Shabetai,¹¹⁵ R. Shahoyan,³⁴ W. Shaikh,¹¹⁰ A. Shangaraev,⁹¹ A. Sharma,¹⁰⁰ A. Sharma,¹⁰¹ H. Sharma,¹¹⁸ M. Sharma,¹⁰¹ N. Sharma,¹⁰⁰ S. Sharma,¹⁰¹ K. Shigaki,⁴⁶ M. Shimomura,⁸³ S. Shirinkin,⁹² Q. Shou,⁴⁰ Y. Sibiriak,⁸⁸ S. Siddhanta,⁵⁵ T. Siemiarczuk,⁸⁵ D. Silvermyr,⁸¹ G. Simatovic,⁹⁰ G. Simonetti,³⁴ B. Singh,¹⁰⁵ R. Singh,⁸⁶ R. Singh,¹⁰¹ R. Singh,⁵⁰ V. K. Singh,¹⁴¹ V. Singhal,¹⁴¹ T. Sinha,¹¹⁰ B. Sitar,¹³ M. Sitta,³¹ T. B. Skaali,²⁰ M. Slupecki,⁴⁴ N. Smirnov,¹⁴⁶ R. J. M. Snellings,⁶³ C. Soncco,¹¹² J. Song,¹²⁵ A. Songmoolnak,¹¹⁶ F. Soramel,²⁸ S. Sorensen,¹³⁰ I. Sputowska,¹¹⁸ J. Stachel,¹⁰⁴ I. Stan,⁶⁷ S. F. Stiefelmaier,¹⁰⁴ D. Stocco,¹¹⁵ M. M. Storetvedt,³⁶ L. D. Stritto,²⁹ A. A. P. Suaide,¹²¹ T. Sugitate,⁴⁶ C. Suire,⁷⁸ M. Suleymanov,¹⁴ M. Suljic,³⁴ R. Sultanov,⁹² M. Šumbera,⁹⁵ V. Sumberia,¹⁰¹ S. Sumowidagdo,⁵¹ S. Swain,⁶⁵ A. Szabo,¹³
I. Szarka,¹³ U. Tabassam,¹⁴ S. F. Taghavi,¹⁰⁵ G. Taillepied,¹³⁴ J. Takahashi,¹²² G. J. Tambave,²¹ S. Tang,^{6,134} M. Tarhini,¹¹⁵ M. G. Tarzila,⁴⁸ A. Tauro,³⁴ G. Tejeda Muñoz,⁴⁵ A. Telesca,³⁴ L. Terlizzi,²⁵ C. Terrevoli,¹²⁵ D. Thakur,⁵⁰ S. Thakur,¹⁴¹ D. Thomas,¹¹⁹ F. Thoresen,⁸⁹ R. Tieulent,¹³⁵ A. Tikhonov,⁶² A. R. Timmins,¹²⁵ A. Toia,⁶⁸ N. Topilskaya,⁶² M. Toppi,⁵² F. Torales-Acosta,¹⁹ S. R. Torres,³⁷ A. Trifiró,^{32,56} S. Tripathy,^{50,69} T. Tripathy,⁴⁹ S. Trogolo,²⁸ G. Trombetta,³³ L. Tropp,³⁸ N. Horales-Acosta, S. K. Horles, A. Hinlo, V. S. Hipatily, V. I. Hipatily, S. Hogolo, G. Hornbetta, E. Hopp, V. Trubnikov,² W. H. Trzaska,¹²⁶ T. P. Trzcinski,¹⁴² B. A. Trzeciak,^{37,63} A. Tumkin,¹⁰⁹ R. Turrisi,⁵⁷ T. S. Tveter,²⁰
K. Ullaland,²¹ E. N. Umaka,¹²⁵ A. Uras,¹³⁵ G. L. Usai,²³ M. Vala,³⁸ N. Valle,¹³⁹ S. Vallero,⁵⁹ N. van der Kolk,⁶³ L. V. R. van Doremalen,⁶³ M. van Leeuwen,⁶³ P. Vande Vyvre,³⁴ D. Varga,¹⁴⁵ Z. Varga,¹⁴⁵ M. Varga-Kofarago,¹⁴⁵ A. Vargas,⁴⁵
M. Vasileiou,⁸⁴ A. Vasiliev,⁸⁸ O. Vázquez Doce,¹⁰⁵ V. Vechernin,¹¹³ E. Vercellin,²⁵ S. Vergara Limón,⁴⁵ L. Vermunt,⁶³ R. Vernet,⁷ R. Vértesi,¹⁴⁵ L. Vickovic,³⁵ Z. Vilakazi,¹³¹ O. Villalobos Baillie,¹¹¹ G. Vino,⁵³ A. Vinogradov,⁸⁸ T. Virgili,²⁹ R. Vernet, ⁷ R. Vértesi, ¹⁴⁵ L. Vickovic, ⁵⁵ Z. Vilakazi, ¹⁵¹ O. Villalobos Baillie, ¹¹¹ G. Vino, ⁵³ A. Vinogradov, ⁸⁶ T. Virgili, ²⁹
V. Vislavicius, ⁸⁹ A. Vodopyanov, ⁷⁵ B. Volkel, ³⁴ M. A. Völkl, ¹⁰³ K. Voloshin, ⁹² S. A. Voloshin, ¹⁴³ G. Volpe, ³³ B. von Haller, ³⁴
I. Vorobyev, ¹⁰⁵ D. Voscek, ¹¹⁷ J. Vrláková, ³⁸ B. Wagner, ²¹ M. Weber, ¹¹⁴ S. G. Weber, ¹⁴⁴ A. Wegrzynek, ³⁴ S. C. Wenzel, ³⁴
J. P. Wessels, ¹⁴⁴ J. Wiechula, ⁶⁸ J. Wikne, ²⁰ G. Wilk, ⁸⁵ J. Wilkinson, ^{10,54} G. A. Willems, ¹⁴⁴ E. Willsher, ¹¹¹ B. Windelband, ¹⁰⁴
M. Winn, ¹³⁷ W. E. Witt, ¹³⁰ J. R. Wright, ¹¹⁹ Y. Wu, ¹²⁸ R. Xu, ⁶ S. Yalcin, ⁷⁷ Y. Yamaguchi, ⁴⁶ K. Yamakawa, ⁴⁶ S. Yang, ²¹
S. Yano, ¹³⁷ Z. Yin, ⁶ H. Yokoyama, ⁶³ I.-K. Yoo, ¹⁷ J. H. Yoon, ⁶¹ S. Yuan, ²¹ A. Yuncu, ¹⁰⁴ V. Yurchenko, ² V. Zaccolo, ²⁴
A. Zaman, ¹⁴ C. Zampolli, ³⁴ H. J. C. Zanoli, ⁶³ N. Zardoshti, ³⁴ A. Zarochentsev, ¹¹³ P. Závada, ⁶⁶ N. Zaviyalov, ¹⁰⁹
H. Zbroszczyk, ¹⁴² M. Zhalov, ⁹⁸ S. Zhang, ⁴⁰ X. Zhang, ⁶ Z. Zhang, ⁶ V. Zherebchevskii, ¹¹³ D. Zhou, ⁶ Y. Zhou, ⁸⁹ Z. Zhou, ²¹

(ALICE Collaboration)

¹A. I. Alikhanyan National Science Laboratory (Yerevan Physics Institute) Foundation, Yerevan, Armenia

²Bogolyubov Institute for Theoretical Physics, National Academy of Sciences of Ukraine, Kiev, Ukraine

³Bose Institute, Department of Physics and Centre for Astroparticle Physics and Space Science (CAPSS), Kolkata, India

⁴Budker Institute for Nuclear Physics, Novosibirsk, Russia

⁵*California Polytechnic State University, San Luis Obispo, California, United States*

⁶Central China Normal University, Wuhan, China

⁷*Centre de Calcul de l'IN2P3, Villeurbanne, Lyon, France*

⁸Centro de Aplicaciones Tecnológicas y Desarrollo Nuclear (CEADEN), Havana, Cuba

⁹Centro de Investigación y de Estudios Avanzados (CINVESTAV), Mexico City and Mérida, Mexico

¹⁰Centro Fermi–Museo Storico della Fisica e Centro Studi e Ricerche "Enrico Fermi," Rome, Italy

¹¹Chicago State University, Chicago, Illinois, United States

¹²China Institute of Atomic Energy, Beijing, China

¹³Comenius University Bratislava, Faculty of Mathematics, Physics and Informatics, Bratislava, Slovakia

¹⁴COMSATS University Islamabad, Islamabad, Pakistan

¹⁵Creighton University, Omaha, Nebraska, United States

¹⁶Department of Physics, Aligarh Muslim University, Aligarh, India

¹⁷Department of Physics, Pusan National University, Pusan, Republic of Korea

¹⁸Department of Physics, Sejong University, Seoul, Republic of Korea

¹⁹Department of Physics, University of California, Berkeley, California, United States ²⁰Department of Physics, University of Oslo, Oslo, Norway ²¹Department of Physics and Technology, University of Bergen, Bergen, Norway ²²Dipartimento di Fisica dell'Università "La Sapienza" and Sezione INFN, Rome, Italy ²³Dipartimento di Fisica dell'Università and Sezione INFN, Cagliari, Italy ²⁴Dipartimento di Fisica dell'Università and Sezione INFN, Trieste, Italy ²⁵Dipartimento di Fisica dell'Università and Sezione INFN, Turin, Italy ²⁶Dipartimento di Fisica e Astronomia dell'Università and Sezione INFN, Bologna, Italy ²⁷Dipartimento di Fisica e Astronomia dell'Università and Sezione INFN, Catania, Italy ²⁸Dipartimento di Fisica e Astronomia dell'Università and Sezione INFN, Padova, Italy ²⁹Dipartimento di Fisica "E. R. Caianiello" dell'Università and Gruppo Collegato INFN, Salerno, Italy ³⁰Dipartimento DISAT del Politecnico and Sezione INFN, Turin, Italy ³¹Dipartimento di Scienze e Innovazione Tecnologica dell'Università del Piemonte Orientale and INFN Sezione di Torino, Alessandria, Italy ³²Dipartimento di Scienze MIFT, Università di Messina, Messina, Italy ³³Dipartimento Interateneo di Fisica "M. Merlin" and Sezione INFN, Bari, Italy ³⁴European Organization for Nuclear Research (CERN), Geneva, Switzerland ³⁵ Faculty of Electrical Engineering, Mechanical Engineering and Naval Architecture, University of Split, Split, Croatia ³⁶Faculty of Engineering and Science, Western Norway University of Applied Sciences, Bergen, Norway ³⁷Faculty of Nuclear Sciences and Physical Engineering, Czech Technical University in Prague, Prague, Czech Republic ³⁸Faculty of Science, P. J. Šafárik University, Košice, Slovakia ³⁹Frankfurt Institute for Advanced Studies, Johann Wolfgang Goethe-Universität Frankfurt, Frankfurt, Germany ⁴⁰Fudan University, Shanghai, China ⁴¹Gangneung-Wonju National University, Gangneung, Republic of Korea ⁴²Gauhati University, Department of Physics, Guwahati, India ⁴³Helmholtz-Institut für Strahlen- und Kernphysik, Rheinische Friedrich-Wilhelms-Universität Bonn, Bonn, Germany ⁴⁴Helsinki Institute of Physics (HIP), Helsinki, Finland ⁴⁵High Energy Physics Group, Universidad Autónoma de Puebla, Puebla, Mexico ⁴⁶Hiroshima University, Hiroshima, Japan ⁴⁷Hochschule Worms, Zentrum für Technologietransfer und Telekommunikation (ZTT), Worms, Germany ⁴⁸Horia Hulubei National Institute of Physics and Nuclear Engineering, Bucharest, Romania ⁴⁹Indian Institute of Technology Bombay (IIT), Mumbai, India ⁵⁰Indian Institute of Technology Indore, Indore, India ⁵¹Indonesian Institute of Sciences, Jakarta, Indonesia ⁵²INFN, Laboratori Nazionali di Frascati, Frascati, Italy ⁵³INFN, Sezione di Bari, Bari, Italy ⁵⁴INFN, Sezione di Bologna, Bologna, Italy ⁵⁵INFN, Sezione di Cagliari, Cagliari, Italy ⁵⁶INFN, Sezione di Catania, Catania, Italy ⁵⁷INFN, Sezione di Padova, Padova, Italy ⁵⁸INFN, Sezione di Roma, Rome, Italy ⁵⁹INFN, Sezione di Torino, Turin, Italy ⁶⁰INFN, Sezione di Trieste, Trieste, Italy ⁶¹Inha University, Incheon, Republic of Korea ⁶²Institute for Nuclear Research, Academy of Sciences, Moscow, Russia ⁶³Institute for Subatomic Physics, Utrecht University/Nikhef, Utrecht, Netherlands ⁶⁴Institute of Experimental Physics, Slovak Academy of Sciences, Košice, Slovakia ⁶⁵Institute of Physics, Homi Bhabha National Institute, Bhubaneswar, India ⁶⁶Institute of Physics of the Czech Academy of Sciences, Prague, Czech Republic ⁶⁷Institute of Space Science (ISS), Bucharest, Romania ⁶⁸Institut für Kernphysik, Johann Wolfgang Goethe-Universität Frankfurt, Frankfurt, Germany ⁶⁹Instituto de Ciencias Nucleares, Universidad Nacional Autónoma de México, Mexico City, Mexico ⁷⁰Instituto de Física, Universidade Federal do Rio Grande do Sul (UFRGS), Porto Alegre, Brazil ⁷¹Instituto de Física, Universidad Nacional Autónoma de México, Mexico City, Mexico ⁷² iThemba LABS, National Research Foundation, Somerset West, South Africa ⁷³Jeonbuk National University, Jeonju, Republic of Korea ⁷⁴ Johann-Wolfgang-Goethe Universität Frankfurt Institut für Informatik, Fachbereich Informatik und Mathematik, Frankfurt, Germany ⁷⁵ Joint Institute for Nuclear Research (JINR), Dubna, Russia ⁷⁶Korea Institute of Science and Technology Information, Daejeon, Republic of Korea

⁷⁷ KTO Karatay University, Konya, Turkey

⁷⁸Laboratoire de Physique des 2 Infinis, Irène Joliot-Curie, Orsay, France ⁷⁹Laboratoire de Physique Subatomique et de Cosmologie, Université Grenoble-Alpes, CNRS-IN2P3, Grenoble, France ⁸⁰Lawrence Berkeley National Laboratory, Berkeley, California, United States ⁸¹Lund University Department of Physics, Division of Particle Physics, Lund, Sweden ⁸²Nagasaki Institute of Applied Science, Nagasaki, Japan ⁸³Nara Women's University (NWU), Nara, Japan ⁸⁴National and Kapodistrian University of Athens, School of Science, Department of Physics, Athens, Greece ⁸⁵National Centre for Nuclear Research, Warsaw, Poland ⁸⁶National Institute of Science Education and Research, Homi Bhabha National Institute, Jatni, India ⁸⁷National Nuclear Research Center, Baku, Azerbaijan ⁸⁸National Research Centre Kurchatov Institute, Moscow, Russia ⁸⁹Niels Bohr Institute, University of Copenhagen, Copenhagen, Denmark ⁹⁰Nikhef, National institute for subatomic physics, Amsterdam, Netherlands ⁹¹NRC Kurchatov Institute IHEP, Protvino, Russia 92NRC «Kurchatov»Institute–ITEP, Moscow, Russia 93NRNU Moscow Engineering Physics Institute, Moscow, Russia ⁹⁴Nuclear Physics Group, STFC Daresbury Laboratory, Daresbury, United Kingdom ⁹⁵Nuclear Physics Institute of the Czech Academy of Sciences, Řež u Prahy, Czech Republic ⁹⁶Oak Ridge National Laboratory, Oak Ridge, Tennessee, United States ⁹⁷Ohio State University, Columbus, Ohio, United States ⁹⁸Petersburg Nuclear Physics Institute, Gatchina, Russia ⁹⁹Physics department, Faculty of science, University of Zagreb, Zagreb, Croatia ¹⁰⁰Physics Department, Panjab University, Chandigarh, India ¹⁰¹Physics Department, University of Jammu, Jammu, India ¹⁰²Physics Department, University of Rajasthan, Jaipur, India ¹⁰³Physikalisches Institut, Eberhard-Karls-Universität Tübingen, Tübingen, Germany ¹⁰⁴Physikalisches Institut, Ruprecht-Karls-Universität Heidelberg, Heidelberg, Germany ¹⁰⁵Physik Department, Technische Universität München, Munich, Germany ¹⁰⁶Politecnico di Bari, Bari, Italy ¹⁰⁷Research Division and ExtreMe Matter Institute EMMI, GSI Helmholtzzentrum für Schwerionenforschung GmbH, Darmstadt, Germany ¹⁰⁸Rudjer Bošković Institute, Zagreb, Croatia ¹⁰⁹Russian Federal Nuclear Center (VNIIEF), Sarov, Russia ¹¹⁰Saha Institute of Nuclear Physics, Homi Bhabha National Institute, Kolkata, India ¹¹¹School of Physics and Astronomy, University of Birmingham, Birmingham, United Kingdom ¹¹²Sección Física, Departamento de Ciencias, Pontificia Universidad Católica del Perú, Lima, Peru ¹¹³St. Petersburg State University, St. Petersburg, Russia ¹¹⁴Stefan Meyer Institut für Subatomare Physik (SMI), Vienna, Austria ¹¹⁵SUBATECH, IMT Atlantique, Université de Nantes, CNRS-IN2P3, Nantes, France ¹¹⁶Suranaree University of Technology, Nakhon Ratchasima, Thailand ¹¹⁷Technical University of Košice, Košice, Slovakia ¹¹⁸The Henryk Niewodniczanski Institute of Nuclear Physics, Polish Academy of Sciences, Cracow, Poland ¹¹⁹*The University of Texas at Austin, Austin, Texas, United States* ¹²⁰Universidad Autónoma de Sinaloa, Culiacán, Mexico ¹²¹Universidade de São Paulo (USP), São Paulo, Brazil ¹²²Universidade Estadual de Campinas (UNICAMP), Campinas, Brazil ¹²³Universidade Federal do ABC, Santo Andre, Brazil ¹²⁴University of Cape Town, Cape Town, South Africa ¹²⁵University of Houston, Houston, Texas, United States ¹²⁶University of Jyväskylä, Jyväskylä, Finland ¹²⁷University of Liverpool, Liverpool, United Kingdom ¹²⁸University of Science and Technology of China, Hefei, China ¹²⁹University of South-Eastern Norway, Tonsberg, Norway ¹³⁰University of Tennessee, Knoxville, Tennessee, United States ¹³¹University of the Witwatersrand, Johannesburg, South Africa ¹³²University of Tokyo, Tokyo, Japan ¹³³University of Tsukuba, Tsukuba, Japan ¹³⁴Université Clermont Auvergne, CNRS/IN2P3, LPC, Clermont-Ferrand, France ¹³⁵Université de Lyon, Université Lyon 1, CNRS/IN2P3, IPN-Lyon, Villeurbanne, Lyon, France ¹³⁶Université de Strasbourg, CNRS, IPHC UMR 7178, F-67000 Strasbourg, France, Strasbourg, France

 ¹³⁷Université Paris-Saclay Centre d'Etudes de Saclay (CEA), IRFU, Départment de Physique Nucléaire (DPhN), Saclay, France ¹³⁸Università degli Studi di Foggia, Foggia, Italy ¹³⁹Università degli Studi di Pavia, Pavia, Italy ¹⁴⁰Università di Brescia, Brescia, Italy
 ¹⁴¹Variable Energy Cyclotron Centre, Homi Bhabha National Institute, Kolkata, India ¹⁴²Warsaw University of Technology, Warsaw, Poland ¹⁴³Wayne State University, Detroit, Michigan, United States
 ¹⁴⁴Westfälische Wilhelms-Universität Münster, Institut für Kernphysik, Münster, Germany ¹⁴⁵Wigner Research Centre for Physics, Budapest, Hungary ¹⁴⁶Yale University, New Haven, Connecticut, United States ¹⁴⁷Yonsei University, Seoul, Republic of Korea

^aItalian National Agency for New Technologies, Energy and Sustainable Economic Development (ENEA), Bologna, Italy. ^bDipartimento DET del Politecnico di Torino, Turin, Italy.

^cDeceased.

^dM. V. Lomonosov Moscow State University, D.V. Skobeltsyn Institute of Nuclear, Physics, Moscow, Russia.

^eDepartment of Applied Physics, Aligarh Muslim University, Aligarh, India.

^fInstitute of Theoretical Physics, University of Wroclaw, Poland.